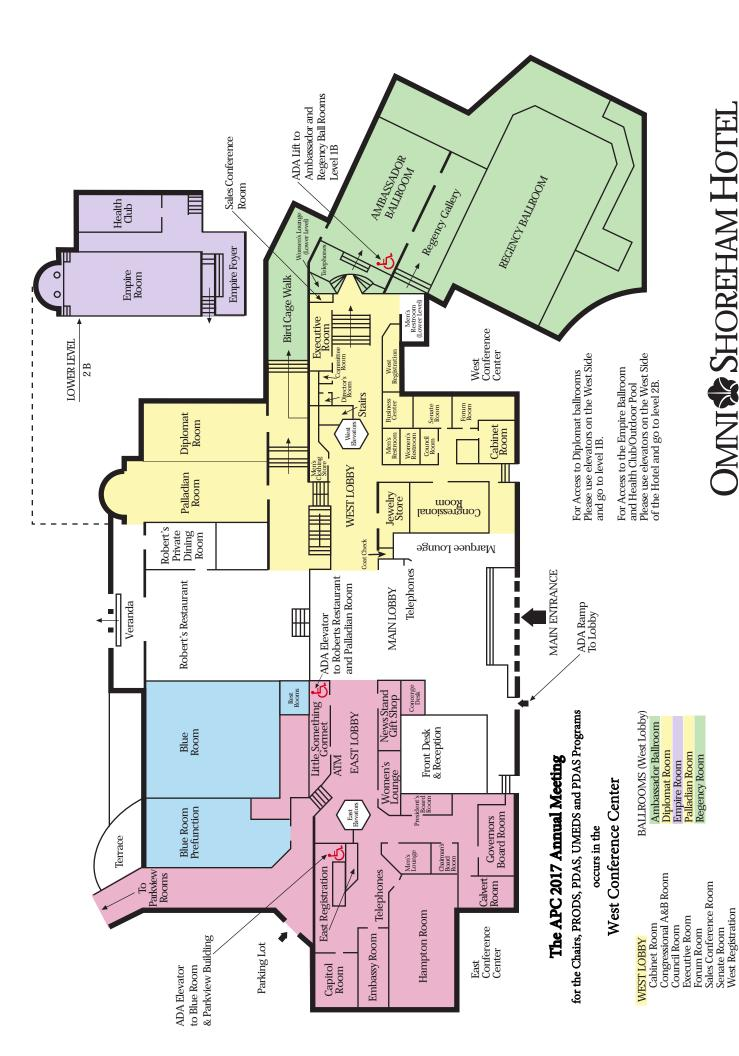


MEETING GUIDE: PDAS PROGRAM

ASSOCIATION OF PATHOLOGY CHAIRS
50TH ANNIVERSARY MEETING
JULY 24 - 28, 2017 ★ WASHINGTON, DC



OMNI SHOREHAM HOTEL

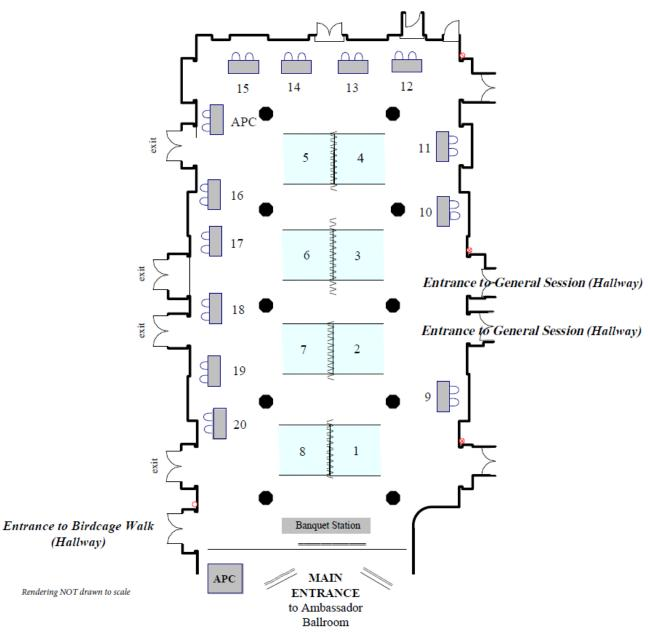
SOCIATION OF PARTIES AND ADDRESS OF THE PARTIES

ASSOCIATION OF PATHOLOGY CHAIRS 2017 ANNUAL MEETING

JULY 24-28, 2017

OMNI SHOREHAM ★ WASHINGTON, DC

★ AMBASSADOR BALLROOM FOR EXHIBITS PROGRAM ★



#1 - CAP, Platinum Partner

#2 - Inspirata, Diamond Partner

#3 - ASCP, Platinum Partner

#4 - Corista, Platinum Partner

#5 - Change Healthcare, Exhibitor

#6 - Visiopharm, Gold Partner

#7 - Philips, Gold Partner

#8 - Elsevier, Gold Partner

#9 - ICPI, Exhibitor

#10 - AAPA, Exhibitor

#11 - Mopec, Exhibitor

#12 - Vachette Pathology, Exhibitor

#13 - QGenda, Exhibitor

#14 - Olympus, Exhibitor

#15 - HBP Services, Exhibitor

#16 - ViewsIQ, Exhibitor

#17 - Pathcore, Exhibitor

#18 - Motic, Exhibitor

#19 - ARP Press, Exhibitor

#20 - Proscia, Exhibitor



July 24-28, 2017
Omni Shoreham ★ Washington, DC

★ CORPORATE WORKSHOP PROGRAM ★

Monday, July 24, 2017 | 5:30 PM to 7:00 PM | Executive Room | This is not a CME activity.

Corporate Workshop with Reception Sponsored by Gold Partner: **Philips Digital Pathology Solutions**



Empowering Laboratories to Harness the Potential Offered by Digitalization: The Transition to 100% Digital Primary Diagnosis: The histopathologist has a pivotal role to play in the drive towards delivering personalized, targeted therapies, especially for cancer patients. However, increased efficiency and more precise diagnostics are crucial to achieving what is being demanded. The discipline needs to become increasingly quantitative — and digitalization may have the answer. In this workshop we would like to discuss all elements of the transition to a fully digital pathology lab.

Tuesday, July 25, 2017 | 7:00 AM to 8:30 AM | Diplomat Room | This is not a CME activity.

Corporate Workshop with Breakfast Sponsored by Platinum Partner: **Corista**



Digital Pathology and Artificial Intelligence: Keith Kaplan, M.D., will moderate this session that begins with Alex Baras, M.D., PhD presenting the strategy, approaches and implementation of digital pathology at Johns Hopkins. The second presentation features David Wilbur, M.D., Senior Medical Scientist, Corista and Pathologist and Director of Clinical Imaging, Massachusetts General Hospital together with Eric Wirch, CTO Corista, and Nigel Lee, PhD, Corista's Senior Algorithmic Officer. Together, they will detail Corista's investigation and application of machine learning in the identification of important histologic features for rapid and efficient presentation to working pathologists. This opening seminar is sure to set the stage for an information-rich event.

Thursday, July 27, 2017 | 3:00 PM to 4:30 PM | Congressional Room | This is not a CME activity.

Corporate Workshop with Reception Sponsored by Diamond Partner: **Inspirata, Inc.**



PathologyNOW: Ushering in a New Era in Pathology

The first FDA clearance for primary diagnosis from digital images is here, and the James Comprehensive Cancer Center at The Ohio State University and Inspirata have successfully implemented a slide scanning facility with the largest and most diverse set of whole slide imaging devices in the world. Pathologists at the James are beginning to do digital reads using Inspirata's Diagnostic Cockpit, making digital pathology a reality today. Inspirata is hosting four sessions over 90 minutes on July 27 from 3:00 PM to 4:30 PM to share how you can go digital today. Hear directly from:

- Mark Lloyd, Ph.D. Going Digital: What Are My Options?
- Sunil Singhal PathologyNOW: The Art of Execution
- Anil Parwani, M.D., Ph.D., M.B.A. Lessons Learned
- Wendy Frankel, M.D. What This Will Bring



July 24-28, 2017 Omni Shoreham ★ Washington, DC

DAILY NAVIGATION AT-A-GLANCE OVERVIEW

★ Monday, July 24, 2017 ★

	Exhibits	PLA Only	Meeting Registration
8:00 AM		Pathology Leadership Academy (Diplomat Ballroom) Paid registrants	
3:00 PM 4:00 PM	Exhibitor Install (Ambassador	only	Meeting Registration open at the
5:00 PM	•		West Registration Desk (past the West
5:30 PM	Corp		Elevators after you
6:00 PM	Workshop: Philips (Executive Room)		turn right from the Main Lobby)
6:30 PM		(Executive (Offsite:	,
7:00 PM		Paid registrants	
8:00 PM 8:30 PM	Exhibitor Install (Ambassador	only	
9:00 PM	Ballroom)		
10:00 PM			

NOTE: Color coding on these daily schedules do NOT correspond to the Omni Shoreham hotel floorplan colors!
Refer to the detailed Program in this Meeting Guide for exact times, speakers, presentations, and breaks.



July 24-28, 2017 Omni Shoreham ★ Washington, DC

DAILY NAVIGATION AT-A-GLANCE OVERVIEW

★ TUESDAY, JULY 25, 2017 ★

	Exhibits	Chairs	PRODS	PDAS	UMEDS	GMEAS	Ancillary
7:00 AM			Corp Worksh	op: Corista			Society of
7:30 AM			BI	e			'67 Scholars
			Break (Diplomat				Welcome Breakfast
7:45 AM							7:00-8:30
8:00 AM							(Cabinet
							Room)
8:15 AM							
0.20 444		Chairs Boot Camp					
8:30 AM 9:00 AM	Exhibits	(Executive					
9:00 AIVI	(Ambassador	Room)					
9:30 AM	Ballroom)				Exhibits		
	Posters			(Aml	bassador Ball	room)	
10:00 AM	(Bird Cage			(Direct Cons	Posters	Dallarana	
10:15 AM	Walk, Regency			(Bird Cage	Walk, Regend	y Ballroom)	
10:30 AM	Ballroom)						
11:00 AM							
11:15 AM							
11:30 AM	Celebrate						
12:00 PM	Exhibitors	Lunch					
12:15 PM	Lunch (Ambassador	(Executive	PRODS Council		rate Exhibite		
	Ballroom)	Room)	Meeting/Lunch (Cabinet Room)	(An	nbassador Ba	iiroom)	
12:30 PM	,		(cabinetinoonly				
1:00 PM				J	Course	New Program	
1:15 PM					Directors	Coordinator	
1:30 PM		Advocacy	Advocacy	Advocacy	Workshop	Boot Camp	
1:45 PM		Primer	Primer	Primer	(Diplomat Room)	(Congressional Room)	
	Exhibits	(Regency	(Regency	(Regency	11001117	,	
	(Ambassador	Ballroom)	Ballroom)	Ballroom)			
2:00 PM	Ballroom)						
2:30 PM	Posters						
3:00 PM	(Bird Cage Walk,						
3:30 PM	Regency						
5.50 PIVI	Ballroom)						
4:00 PM							
4:30 PM							
5:00 PM		Onen	ing Reception, Ex	chibits, and Po	nsters)		
		•	Ballroom, Regenc			lk)	
5:30 PM		Academic			PCME		
6:00 PM		Pathology			Editors		
6,20 044		Editorial			Dinner		
6:30 PM		Board Dinner	PRODS		(w/AP Ed		
7:00 PM		(Executive Room)	Council Plus		Board in Executive		
7:30 PM		Hooling	Dinner (offsite:		Room)		
8:00 PM 8:30 PM			Petits Plats)				
			,				
9:00 PM							



July 24-28, 2017 Omni Shoreham ★ Washington, DC

DAILY NAVIGATION AT-A-GLANCE OVERVIEW

★ WEDNESDAY, JULY 26, 2017 ★

9:30 AM Regency Police of the control of the contr	SPICE Group Breakfast 9:00-10:30
7:30 AM 8:00 AM 8:00 AM 8:15 AM 8:30 AM 9:00 AM 9:30 AM 10:00 AM 8:15 AM 8:00 AM 9:00 AM 9:00 AM 8:00 AM 9:00 AM 9:	Breakfast 9:00-10:30
7:45 AM 8:00 AM 8:00 AM 8:15 AM 8:30 AM 9:00 AM 9:30 AM 9:30 AM 10:00 AM 8:00 AM 9:00 AM 9:00 AM 8:00 AM 9:00 AM 8:00 AM 9:00 AM 9:00 AM 9:00 AM 8:00 AM 8:00 AM 9:00 AM 8:00 AM 9:00 AM 9:00 AM 9:00 AM 8:00 AM 9:00 AM 9:	Breakfast 9:00-10:30
8:00 AM 8:15 AM Exhibits (Ambassado r Ballroom) 9:00 AM 9:30 AM 10:00 AM Room) Room) Bird Cage Walk) Room) Room	Breakfast 9:00-10:30
8:15 AM 8:30 AM 9:00 AM 9:00 AM 9:30 AM 10:00 AM 8:15 AM Exhibits (Ambassado r Ballroom) Posters (Bird Cage Walk, Regency Ballroom) (Diplomat Room) New PRODS Boot Camp (Palladian Room) (Palladian Room) (Palladian Room) Walk) Thematic Health Curriculum (Executive Room) Session (Diplomat Room) Prictally Topics (Congressional Room) Services (Practice) Session (Diplomat Room) Prictally Topics (Congressional Room)	Breakfast 9:00-10:30
8:15 AM (Ambassado r Ballroom) 9:00 AM 9:30 AM 9:30 AM 10:00 AM Exhibits (Ambassado r Ballroom) Posters (Bird Cage Walk, Regency Ballroom) Posters (Diplomat Room) New PRODS Boot Camp (Palladian Room) Price (Partice) Boot Camp (Palladian Room) Room) (Congressional Room) Thematic Health Curriculum (Executive Room) Services (Practice) Session (Diplomat Room) Price (Palladian Room)	Breakfast 9:00-10:30
8:30 AM 9:00 AM 9:00 AM 9:30 AM 9:30 AM 10:00 AM	Breakfast 9:00-10:30
9:00 AM 9:30 AM 9:30 AM 9:30 AM 10:00 AM Posters (Practice) Services (Practice) Services (Practice) Session (Diplomat Room) Room) New PRODS Boot Camp (Palladian Room) Prince (Practice) Services (Practice) Services (Practice) Room) Prince (Practice) Services (Practice) Services (Practice) Room) Prince (Practice) Services (Practice) Services (Practice) Room)	Breakfast 9:00-10:30
9:00 AM (Bird Cage Walk, Regency Ballroom) (Diplomat Room) New PRODS Boot Camp (Palladian Room) (Palladian Room)	Breakfast 9:00-10:30
9:30 AM 10:00 AM Walk, Regency Ballroom) (Diplomat Room) New PRODS Boot Camp (Palladian Room) (Palladian Room)	9:00-10:30
10:00 AM Ballroom) Boot Camp (Palladian Room) Pri	(Dobostle
(Palladian Room)	(Robert's
10:15 AM Room)	rivate Dining Room)
	noonij
10:30 AM	
11:00 AM	
11:15 AM	
11:30 AM	
12:00 PM	
12:15 PM	
12:20 DM	
12:30 PM 1:00 PM Awards Lunch	
1:15 PM (Regency Ballroom)	
1:30 PM	
1:45 PM Thematic Thematic PDAS Topics Thematic	
Education Education (Diplomat Education Plenary	
Session Session Room) Session Topics (Palladian Room) (Palladian (
2:00 PM (Palladian Room) (Palladian Room) (Congressional Room)	
2:30 PM	
3:00 PM	
3:30 PM	
4:00 PM	
4:30 PM	
5:00 PM Networking Reception, Exhibits, and Posters (Ambassador Ballroom, Regency Ballroom, and Bird Cage Walk)	
5:30 PM Senior Fellows Pathology	
6:00 PIVI Meeting and Roundtable	
Dinner Dinner/ Council CAP Mixer for	
(Forum Room) Meeting Dinner (Off site)	
7:30 PM Private Dining (Senate Room) Lebanese	
8:00 PM Room)	



July 24-28, 2017 Omni Shoreham ★ Washington, DC

DAILY NAVIGATION AT-A-GLANCE OVERVIEW

★ Thursday, July 27, 2017 ★

	Exhibite	Chaire	Ic			DRODS			DNAG	HMEDS	GMFAS	Ancillary
6:45 AM		APC LD&D Cmte			APC FD	APC FDAHC Mtg and Brkfst	3rkfst					
7.00 AM		Mtg and Brkfst			(5)	(Senate Room)				Breakfast		
7:30 AM		(Forum Room)							₹.	(Ambassador Ballroom)	(me	
7:45 AM												
8:00 AM		Thomas Lecture	ecture		Ħ	Thomas Lecture	a		Thomas	Thomas Lecture		
		(Regency Ballroom)	allroom)		(Re	(Regency Ballroom)	Ê		Lecture	(Regency Rallroom)		
8:30 AM	Exhibits (Ambassador								Ballroom)		Plenary Topics (Congressional	
0.00 AM	Ballroom)	Thematic Research Session	arch Session			FPAc			Thematic		Room)	SPICE Group
	(Bird Cage	(Regency Ballroom)	allroom)		(Pall	(Palladian Ballroom)	Ē		Research	į		Breakfast
	Walk, Regency								Session	EPAS (Palladian		9:00-10:30 (Robert's
10:00 AM	pallicolling								Ballroom)	Ballroom)		Private
10:15 AM												Dining Room)
10:30 AM					(Pall	Updates (Palladian Ballroom)	ī			UMEDS Topics (Executive		
11:15 AM										Room)	Updates (Palladian Room)	
11:30 AM												
12:00 PM	Exhibits are									UMEDS Business		Society of
12:15 PM	dismantled				PROD	PRODS Business Lunch	nch			Lunch	GMFAS Business	'67 Scholars
12:30 PM		Chairs Business Lunch	ess Lunch		(Pall	(Palladian Ballroom)	Ê		PDAS Business	(Executive Room)	Lunch	(TBD)
		(kegency ballroom)	aliroomj						(Diplomat		(Congressional Room)	
1:00 PM									Ballroom)			
1:15 PM			i i							i		
1:30 PM		Group 1:	Group #2:	Group #3:	Group #4:	Group #5:	Group #6:	Group #7:		Group #8:		
1.45 PIVI		Life after Chair	Faculty	PartA	Integration	Faculty	Physician	Code of		Recruiting		
2.00 7		(Regency Ballroom)	(Executive	Negotiations (Council	AP/CP (Senate	Feedback (Palladian	Wellness (Cabinet	Conduct (Director's		USMG (Forum Room)		
2:20 DA			Room)	Room)	Room)	Ballroom}	Room)	Room)				
3:00 PM												
3:30 PM	S	Corp Workshop: Inspirata	ata		=	PIER Workshop						
4:00 PM			P			(Diplomat)						
4:30 PM												
3:00 PIVI												
5:30 PM		General	General Reception (Gala attendees only)	attendees only]					Presiden	Presidents Reception		
0.00				(augustina)					fel	I I I I I I I I I I I I I I I I I I I		
6:30 PM												
7:00 PM												
7:30 PM				Δπ)5 modes who n	Oth Anniversia	50th Anniversary Gala Dinner mirchased Gala Passes only	50th Anniversary Gala Dinner Attendees who nurchased Gala Dasses only Cocktail Attire	.0			
8:00 PM					=	Empire Patio	(Empire Patio and Ballroom)	6				
9:00 PM					•,	Swing/Jazz N	Swing/Jazz Music/Dancing	be				
9:30 PM												
10:00 PM												



July 24-28, 2017 Omni Shoreham ★ Washington, DC

DAILY NAVIGATION AT-A-GLANCE OVERVIEW

★ FRIDAY, JULY 28, 2017 ★

		Chairs			PRODS	PDAS	MO	UMEDS	GMEAS	Ancillary
										Scholars
					Breakfast (Ambassador Ballroom)	fast Ballroom)				Breakfast 7:00-8:00 (Executive
	Proj (Diple	Project Santa Fe (Diplomat Ballroom)	ta Fe room)		ACGME (Palladian Room)	Project	Congressional A 8:00-8:30	Congressional B	ACGME (Palladian Room)	fillion
						(Diplomat Room)	1. Communicating 8:35-9:05	2. Transforming		
UME	GME	P.S.	Research			compensatio	9:10-9:40	6. Active Learning		
Cmte (Council	Cmte (Senate	Cmte (Forum	Cmte (Cabinet			(Diplomat	0 to			
Room)	Room)	Room)	Room)		ABP, ASCP, RISE,	Best Practices	1. Communicating	4. Sketchy Path	ABP, ASCP, RISE,	
		Break			PIER, TRIG, ICPI, FDAHC, GME	Admin Support	10:20-10:50		PIER, TRIG, ICPI, FDAHC, GME	
				Networking	(Palladian Room)	Room)	5. Writing	2. Transforming	(Palladian Room)	
	Program Steering Committee Meeting, including APC Committee Chairs,	mittee IV mittee Ch	leeting, lairs,	Forum and			3. Creating	6. Active Learning		
	10:30-12:30 with lunch	ith lunch		(Executive			Farewell lunch			
	(Cabinet Room)	(moo		Room)			(Ambassador Ballroom)	(mo		
APC	APC Council and Section Chairs Meeting	and Section Ch	Chairs N	Aeeting						
	3		(mo							
					TRIG/U-TRIG		TRIG/U-TR	TRIG/U-TRIG Meeting		
					1:00-4:00pm		1:00-4 (Executiv	1:00-4:00pm (Executive Room)		
					(Executive Room)					
	Meeti	Meet in Lobby (5:30pm)	5:30pm)							
	Shu	Shuttle Departs	arts							
AP	APC Council and Section Chairs Dinner	d Sectio	n Chairs [Dinner						





Congratulating APC for 50 Years

of Leadership and Service in Pathology

Corista is realizing the full potential of Digital Pathology with a comprehensive clinical workflow suite, international teleconsults, integrated LIS, and image analytics across any scanner.

This is Integrated Pathology[™]



Visit Us at Booth #4

Intuitive

Accessible

Collaborative

Integrated



July 24-28, 2017 Omni Shoreham ★ Washington, DC

★ Exhibit Hours in the Ambassador Ballroom ★

Tuesday, July 25: 8:30am - 6:00pm Wednesday, July 26: 7:00am - 6:00pm Thursday, July 27: 7:00am - 12:30pm

DIAMOND PARTNER

Inspirata, Inc.: www.inspirata.com

Booth #2

Inspirata® automates the anatomic pathology workflow with whole slide imaging, diagnostic cockpits and consultation portals. With start-up packages to a comprehensive Solution-as-a-Service, we align with your budget and timeframe. Attend our Corporate Workshop, "Ushering in a New Era in Pathology," in the Congressional Room at 3:00pm-4:30pm on July 27 to hear about how we're helping The James transition to a digital workflow.

PLATINUM PARTNERS

American Society for Clinical Pathology (ASCP): www.ascp.org

Booth #3

ASCP is the world's largest professional membership organization for pathologists and laboratory professionals. Our mission is to provide excellence in education, certification and advocacy on behalf of patients, pathologists and laboratory professionals across the globe. With more than 100,000 members, the society's influence has guided the application and evolution of the pathology and laboratory medicine specialty since 1922.

College of American Pathologists: www.cap.org

Booth #1

As the world's largest organization of board-certified pathologists and leading provider of laboratory accreditation and proficiency testing programs, the College of American Pathologists (CAP) serves patients, pathologists, and the public by fostering and advocating excellence in the practice of pathology and laboratory medicine worldwide. The CAP laboratory accreditation, more than 55 years old, currently accredits approximately 8,000 laboratories.

Corista: www.corista.com

Booth #4

Corista's DP3® software suite is helping leading hospitals harness the power of digital pathology to streamline workflow, establish telepathology relationships, and leverage advanced image analytics. DP3 is the only vendor-agnostic digital pathology platform offering a universal viewer to support synchronous, remote international consultation, while seamlessly auto-accessioning and integrating every whole-slide, gross, and static image with data from any LIS.



July 24-28, 2017
Omni Shoreham ★ Washington, DC

GOLD PARTNERS

Elsevier: www.elsevier.com

Booth #8

Elsevier is a global information analytics company that helps institutions and professionals progress science, advance healthcare and improve performance for the benefit of humanity.

Philips Digital Pathology Solutions: www.usa.philips.com/healthcare/solutions/pathology
Booth #7
Philips IntelliSite Pathology Solution speeds and simplifies access to histopathology information across your organization and beyond to help your staff work more efficiently. As the first and currently only digital pathology solution in the U.S. to be marketed for primary diagnostic use, the technology can aid pathologists to view and diagnose digital images of surgical pathology slides.

Visiopharm Corporation: www.visiopharm.com

Booth #6

Visiopharm image analysis driven Quantitative Digital Pathology has become the preferred solution for leading biopharmaceutical companies, CROs, academic medical centers, research institutes, and hospitals all over the world. Recently, Visiopharm has expanded with VirtualDoubleStaining™ algorithms for automated tumor identification and Oncotopix® Diagnostics for cancer diagnostics, all of which is for CE-IVD application and works in a LIS driven workflow.

EXHIBITORS

American Association of Pathologists' Assistants: www.pathassist.org

Table #10

The American Association of Pathologists' Assistants is dedicated to furthering the PA profession by providing members with targeted CE, professional support, and advocacy. Over 1700 certified and exam eligible members have met the highest standards for education and training in surgical and autopsy pathology, ensuring your pathology laboratory is meeting the standards of accreditation, licensing, and expectations of medical staff.

American Registry of Pathology/ARP Press: www.arppress.org

Table #19

American Registry of Pathology (ARP) is a not-for-profit organization founded in 1921 and chartered by Congress in 1976 to serve civilian and military medical scientific communities. ARP Press, a division of ARP, is the publishing arm of the Armed Forces Institute of Pathology (AFIP) Atlas of Tumor and Non-Tumor Pathology.

Change Healthcare: www.mckesson.com/bps

Booth #5

Change Healthcare (formerly McKesson Business Performance Services) is an experienced provider of revenue cycle management services, including: coding, regulatory compliance and billing; patient access services; value-based care services and more for hospitals, health systems and physicians nationwide. We offer a comprehensive portfolio of revenue cycle solutions, practice management services and advanced technology to help our clients achieve better business health.



July 24-28, 2017 Omni Shoreham ★ Washington, DC

EXHIBITORS

HBP Services, Inc.: www.hbpworld.com

Table #15

HBP Services provides consulting services tailored to each academic practice. We challenge Pathologists to explore unique income opportunities and maximize third party reimbursement. HBP consults in areas such as Part A performance incentives, development of practice plans, third party negotiations and billing system audits.

Intersociety Council for Pathology Information (ICPI): www.pathologytraining.org

Table #9

ICPI is a nonprofit educational organization that serves as a central source of information about careers in pathology. ICPI publishes the *Directory of Pathology Training Programs* and the *Pathology: A Career in Medicine*, supports Pathology Medical Student Interest Groups, travel awards, and the Pathology Student Honor Society, which recognizes outstanding medical students in the discipline of pathology.

Mopec: www.mopec.com

Table #11

Mopec provides American-made equipment and laboratory products to the pathology, histology, autopsy and mortuary industries. Founded in 1992, Mopec solutions are among the very best as demonstrated by the vast number of installations in America's top healthcare institutions and facilities. Our reputation, which continues to grow worldwide, is built on decades of superior customer service specializing in consultation and customization.

Motic Instruments Inc.: www.motic.com

Table #18

Pathology is increasingly going digital with pathologists needing a fast and easy way to digitize slides. The new Motic EasyScan WSI digital slide scanner provides an effective solution with a shared image database, effective global information sharing, secure storage of slide information, and comprehensive slide imaging software. Schedule a visit to the Motic booth for a demo.

Olympus Americas Inc.: www.olympusamerica.com

Table #14

Olympus is an international precision technology leader operating in industrial, medical, academic, and consumer markets, specializing in optics, electronics, and precision engineering. As a subsidiary of Olympus Corporation, Olympus Corporation of Americas' core product lineup comprises clinical, educational, and research microscopes, nondestructive testing equipment, and analytical instruments, all designed with an unwavering commitment to enhancing people's lives.

Pathcore Inc.: www.pathcore.com

Table #17

Pathcore, provides a secure, browser-based platform for sharing, analyzing and managing pathology images. Our modern, easy to use platform lets teams create, analyze, and share data right on the web browser. Its custom metadata system and advanced search capabilities allow for comprehensive analysis and reporting. It comes with a flexible archiving system and an intuitive whole slide image viewer.

Proscia: www.proscia.com

Table #20

Proscia was founded by a team out of Johns Hopkins, Moffitt Cancer Center, and the University of Pittsburgh to improve clinical outcomes and accelerate breakthroughs in the fight against cancer. Using computing technologies that turn data into valuable insights in the fight against cancer, Proscia is improving the speed and quality of pathology diagnostics and research.



July 24-28, 2017
Omni Shoreham ★ Washington, DC

EXHIBITORS

QGenda LLC: www.qgenda.com

Table #13

QGenda is the #1 cloud-based, automated physician scheduling software. Since its launch in 2006, QGenda has grown to serve more than 1,500 customers in over 30 medical specialties across 5,000 hospitals. Leading physician groups, hospitals, academic medical centers, and enterprise health systems use QGenda to optimize their workforce which allows them to provide the best possible patient care.

Vachette Pathology: www.vachettepathology.com

Table #1

If you're struggling to understand CMS's new Merit-based Incentive Payment System, or are noticing discrepancies in your billing, now is the time to call Vachette Pathology for assistance. Vachette is a revenue auditing and practice management firm that works with more than 95 pathology groups nationwide. Call us today at 517-486-4262 or visit us online at vachettepathology.com.

ViewsIQ Inc.: www.viewsiq.com

Table #16

ViewsIQ is a medical technology company, digitizing microscopic samples to disrupt the pathology practice – the last remaining medical imaging field to go digital. ViewsIQ's Panoptiq system is the first software-based approach, allowing seamless integration into a pathologist's workflow and removal of the cost barrier to digital imaging. Clinicians can offer expert diagnostic care to patients virtually anywhere in the world.

Society of '67

Congratulations to the inaugural Society of '67 Scholars!

MEDICAL STUDENTS



Jihad Aljabban Ohio State University

Caroline Early

East Carolina University



Christopher
Trennepohl
University of North
Carolina, Chapel Hill



Annie TsayPennsylvania State
University



Brittney Imblum Pennsylvania State University

RESIDENTS



Rizwan Rasheed, MD University of Illinois, Chicago



Madhuchhanda Roy, MBBS, PhD University of Wisconsin, Madison



Charles Childers, MDMadigan Army Medical
Center



Kristen Ruby, DODartmouth-Hitchcock
Medical Center



Xiangrong He, MD, PhDState University of New
York at Buffalo



Sharon Song, MDUniversity of
Pennsylvania



Nicole Jackson, MD, MPH Louisiana State University, New Orleans



Laura Toth, DODartmouth-Hitchcock
Medical Center



Alison Krywanczyk, MDUniversity of Vermont



Annika Windon, MDUniversity of
Pennsylvania



Alissa Minkovsky, MD, PhD Brigham and Women's Hospital



Yang Zhang, MDUniversity of Maryland

DONATE TODAY and Join the Society of '67!

To make a contribution or to learn more details about the **Society of '67**, visit: www.apcprods.org/societyof67

Corporate donations are welcomed, but are not eligible to vote or serve on the Society Board.

The Association of Pathology Chairs (APC) has established the **Society of '67** to support programs aligned with the Association's mission and vision. The Society's name honors the founding of the APC, which occurred in 1967 in Washington, DC.

The APC is the voice of academic pathology. Academic pathology leads the way in assuring accurate and timely clinical diagnoses, identifying new diagnostic and prognostic tumor markers and molecular tests, making critical discoveries that expand our understanding of and ability to treat disease processes, and enhancing the way in which we educate medical students, residents and the public.

The APC envisions excellence in all missions of academic pathology, supporting continuous improvements in healthcare, medical education and research and advocating for high quality, safe, equitable, affordable and accessible medical care.

A gift to the Society helps us achieve this vision. The Society provides a vehicle for individuals, families and corporate partners to support academic pathology and improve the health of our nation through patient care, research, education and advocacy. Through generous donations, the Society of '67 is proud to offer:

The Society of '67 Scholars Travel Award provides an opportunity for medical students and residents to familiarize themselves with career opportunities in pathology and the critical role of pathology in healthcare delivery, research, and education through access to national leaders in academic pathology attending the 50th Anniversary of the APC Annual Meeting in Washington, DC in 2017.

Congratulate, welcome, and mentor the Scholars into academic Pathology!

Future Programs in development by the newly elected Board include **Research and Publication Grants** for residents and fellows. For updates and more information, visit:

www.apcprods.org/societyof67

THE APC GRATEFULLY ACKNOWLEDGES CONTRIBUTORS TO THE SOCIETY OF '67:

Benefactors: *Fred P. Sanfilippo, MD, PhD

Supporters: Dr. & Mrs. James M. Crawford | Barbara S. Ducatman, MD |

*Tristram Parslow, MD, PhD | *Harry E. Pukay-Martin, MBA

Friends: David N. Bailey | *Peter Kragel, MD | Robert Foldberg, MD | Robert D. Hoffman, MD, PhD | Rebecca L. Johnson, MD |

*Martin Lawlor | Kathleen Montone, MD | Daniel and Robin Remick | *David Roth, MD, PhD | Ronald S. Weinstein, MD

Donors: Roger W. Geiss, MD | Fred Gorstein, MD | Beth Hansell Michael B. Prystowsky, MD, PhD | Jacob Steinberg, MD |

Kelley W. Suskie | Nadam Zafar, MD | (2) Anonymous

*Interim Society Board Member (2016-2017)



Discover ASCP

Solutions for program directors and residents



RISE FIRST, launched in 2014, is the early evaluation exam created for incoming residents just starting their first year of residency.



ASCP PRISE 2017 gives residents online access to hundreds of multiple-choice questions that are case-based, many with images, educational feedback, and references. Question format based on RISE.

750 study questions covering more than 25 topic areas!



RISE PLUS ensure your residents have the competitive edge they need with top-rated education tools, offered at a significant discount for residency programs. *60% of US-based residency programs are currently enrolled in RISE PLUS—renew or enroll now for 2018 for all of your residents.

*In addition to RISE, residents will receive access to PRISE 2017 and PRISE 2018 (Available January 2018) and LMU Fundamentals.





LAB MANAGEMENT UNIVERSITY

Lab Management University (LMU) is a self-paced certificate program that improves competency in laboratory management, with customizable options for all skill levels, with more than 13,000 participants worldwide. This includes 30 courses from LMU Fundamentals, included with RISE PLUS 2018.

LMU courses now meet levels 1, 2 and 3 for many of the ACGME Milestones.



The University of Pathology Informatics (UPI), is a new self-paced online certificate program leveraging case-based learning to develop critical knowledge of informatics concepts. With UPI, participants learn how informatics can be leveraged to increase quality, specimen throughput, and patient safety while controlling costs in the laboratory.

Continuing Medical Education (CME) Information





CME Accreditation Statement: This activity ("APC 2017 Annual Meeting") has been planned and implemented in accordance with the Essential Areas and policies of the Accreditation Council for Continuing Medical Education (ACCME) through the joint providership of the American Society for Clinical Pathology (ASCP) and the Association of Pathology Chairs (APC). ASCP is accredited by the ACCME to provide continuing medical education for physicians.

The ASCP designates this "live" educational activity ("APC 2017 Annual Meeting") for a maximum of **37.25** *AMA PRA Category 1 Credit(s)*TM. Physicians should claim only credit commensurate with the extent of their participation in the activity.

CME applications are available online (<u>www.apcprods.org/meetings-2017-cme-eval</u>) beginning **July 24, 2017**. Should you have questions, please contact the APC Office (302-660-4940; email <u>info@apcprods.org</u>).

Meeting Objective/Target Audience: The APC Annual Meeting is a three-day meeting that provides educational activities for three major target audiences: (1) Chairs of Pathology and Laboratory Medicine Departments; (2) Program Directors and Associate Directors of Residency Training Programs; and (3) Course Directors of pathology courses in LCME-accredited medical schools in North America. The objective of the meeting is to facilitate knowledge acquisition regarding the ability of academic Pathology and Laboratory Medicine departments to carry out their missions in teaching, clinical service, and research. The meeting therefore focuses on undergraduate (medical school) and graduate (residency and fellowship) Pathology education, and the practice of Pathology and Laboratory medicine in academic medical centers and hospitals. Content focuses on issues such as the development of educational programs and curricula for the training of medical students, residents, fellows, and senior pathologists on providing cost-effective, high-quality clinical service to patients. The meeting also features content related to research and implementation of cutting edge practice tools, such as diagnostics, genomic medicine, and bioinformatics; and their implications on future healthcare delivery, as well as workforce development and realignment to support current and new skill sets required to practice Pathology and Laboratory Medicine now and into the future.

The target audience is professionals (MD, DO, PhD) and others who serve as the academic, medical, scientific, and administrative leaders of departments of pathology and laboratory medicine in the United States and Canada.

Disclosure of Financial Relationships and Resolution of Conflicts of Interest: In order to ensure balance, independence, objectivity and scientific rigor in all of its educational activities, and in accordance with ACCME Standards, the ASCP requires all individuals in a position to influence and/or control the content of ASCP CME activities to disclose to the ASCP and subsequently to learners whether they do or do not have any relevant financial relationships with proprietary entities producing health care goods or services that are discussed in CME activities. Faculty are asked to use generic names in any discussion of therapeutic options, to base patient care recommendations on scientific evidence and to base information regarding commercial products/services on scientific methods generally accepted by the medical community. All ASCP CME activities are evaluated by participants for the presence of any commercial bias and this input is used for subsequent CME planning decisions. The primary purpose of this activity is educational and the comments, opinions and/or recommendations expressed by the faculty or authors are their own and not those of ASCP.

None of the organizers of this educational activity (as listed in this section) disclosed a relevant financial relationship.

The following presenters have indicated relationships that have been reviewed, and their commercial conflicts of interest have been resolved. In all cases, it was determined that the financial relationship did not relate to the educational assignment. If a presenter is not listed, then he/she had no commercial interest to disclose.

Invited Speaker Disclosures:

John Baci, MBA, C-PM, Boston Children's Hospital / Harvard Medical School

Commercial Interest: Role: Compensation:

Mopec Corporation Patented Product Royalty

Jioati Huang, MD, PhD, Duke University

Commercial Interest: Role: Compensation:
OptraScan Advisor Honorarium

John Tomaszewski, MD, University at Buffalo, State University of New York

Commercial Interest: Role: Compensation:

Inspirata Member, Scientific Advisory Board Fees and stock options

The following presenter has indicated a relationship that has been reviewed, and their commercial conflict of interest has been resolved and managed by the speaker indicating that he will present scientific data with appropriate controls, objectivity, and transparency. The speaker will not be making patient care recommendations.

James Kirby, MD, Beth Israel Deaconess Medical Center and Harvard Medical School

Commercial Interest: Role: Compensation:
TECAN Research and Speaker Supplies and use of instrumentation

PLEASE NOTE:

Please refer to the CME Application Workbook on the following pages for a consolidated list of sessions that are eligible for *AMA PRA Category 1 Credit(s)*TM. APC, PRODS and UMEDS sessions are eligible for *AMA PRA Category 1 Credit(s)*TM except where noted in the meeting program. PDAS and GMEAS sessions are <u>not</u> eligible for *AMA PRA Category 1 Credit(s)*TM. Visiting exhibits is <u>not</u> an approved continuing medical education activity. Most meals are <u>not</u> approved for continuing medical education credit; however, some special breakfasts and lunches that have educational content are eligible for Continuing Medical Education credit as noted in your APC Meeting Evaluation and CME Application Workbook. The meeting program states those events that are <u>not</u> a Continuing Medical Education activity.



Promoting Excellence in Academic Pathology

The Association of Pathology Chairs serves as the voice of academic pathology. The mission of the APC is to provide leadership and to advocate for the dynamic discipline of pathology. The APC provides education, training, information resources and networking opportunities for chairs, residency program directors, undergraduate medical educators, department administrators, and graduate program coordinators. For more information, visit www.apcprods.org.

CME Organizing Committee for the 2017 Annual Meeting

PRESIDENT-ELECT
Barbara Ducatman, MD
West Virginia University

PRESIDENT

Tristram Parslow, MD, PhD

Emory University

PAST PRESIDENT
Donald Karcher, MD

The George Washington University

SECRETARY-TREASURER David Roth, MD, PhD University of Pennsylvania

COUNCILOR-AT-LARGE
Peter Kragel, MD
East Carolina University

CHAIR, Undergraduate Medical Education

Committee

Michael Prystowsky, MD, PhD Albert Einstein College of Medicine

CHAIR, Graduate Medical Education Committee

Karen Kaul, MD, PhD

NorthShore University HealthSystem

CHAIR, Research Committee

Daniel Remick, MD Boston University

CHAIR, Practice & Management Committee

Robert Mrak, MD, PhD *University of Toledo*

CHAIR, Advocacy Committee John Tomaszewski, MD University at Buffalo, SUNY

CHAIR, Leadership Development & Diversity Committee

Lydia Howell, MD

University of California, Davis

CHAIR, PRODS Section

(Residency Program Directors) Charles Timmons, MD, PhD

University of Texas Southwestern Medical School

CHAIR, UMEDS Section

(Undergraduate Medical Educators)

Moshe Sadofsky, MD, PhD

Albert Einstein College of Medicine

CHAIR, PDAS Section

(Pathology Department Administrators)

Martin Lawlor

University of Michigan Medical School

The CME Organizing Committee acknowledges the contributions of the Pathology and Population Health Steering Committee:

James Crawford, MD, PhD

Northwell Health
Alan Ducatman, MD
West Virginia University

Stephen Galli, MD Stanford University Fred Gorstein, MD

Thomas Jefferson University

Peter Jensen, MD University of Utah

Michael Laposata, MD, PhD

University of Texas Medical Branch

Debra Leonard, MD, PhD University of Vermont Deborah Powell, MD University of Minnesota

Fred Sanfilippo, MD, PhD

Emory University

Brian Smith, MD

Yale University

CME Administrator for the APC 2017 Annual Meeting

Priscilla Markwood, CAE - Executive Director, Association of Pathology Chairs
Melvin Limson, PhD - Director of Programs & Development, Association of Pathology Chairs



We're proud to share your journey

As a Platinum Partner at the Association of Pathology Chairs (APC) 2017 Annual Meeting, the CAP is honored to celebrate the APC's Jubilee Meeting with you and your members.

Every day, the CAP is proud to partner with you in the creation of innovative and engaging academic medical education opportunities. Congratulations on 50 years of preparing pathologists for what's next.

Learn about the value of CAP membership.
Visit us at Booth #1





JULY 24-28, 2017

OMNI SHOREHAM ★ WASHINGTON, DC

PDAS PROGRAM * MONDAY, JULY 24, 2017

LOCATION	TIME	SESSION	SI	PEAKERS
West Registration	3:00 PM to 7:00 PM	Section-specific		Packets that include your Meeting Badge and ion, and, if purchased for the Jubilee option, g bags are also an included option!
Executive	5:30 PM to	_	orkshop with Reception	Gold Partner:
Room	7:00 PM	Potential Offe	aboratories to Harness the red by Digitalization: The .00% Digital Primary Diagnosis	Philips Digital Pathology Solutions [This is not a CME activity]

\star TUESDAY, JULY 25, 2017 \star

LOCATION	TIME	SESSION	SPEAKERS
West Registration	6:30 AM to 6:00 PM	Meeting Registration Desk Open: Pick up Meeting Section-specific Guide, CME Booklet, Exhibitor Informa Commemorative Program Book and Gala Pass. Meeting	ation, and, if purchased for the Jubilee option,
Diplomat Room	7:00 AM to 8:30 AM	Corporate Workshop with Breakfast Digital Pathology and Artificial Intelligence	Platinum Partner: Corista [This is not a CME activity]
Cabinet Room	7:00 AM to 8:30 AM	Society of '67 Scholars Breakfast	Scholars and Society of '67 Board Members
Ambassador Ballroom	8:30 AM to 6:00 PM	Exhibits Open: Visit APC's supporters throughout th beverages during the Opening Reception at 5:00pm. F	
Birdcage Walk and	8:30 AM to 6:00 PM	Posters available for viewing: See Meeting Guide	
Regency Ballroom	5:15 PM to 6:00 PM	Posters presented by authors: See Meeting Guide	for Poster Information.
Ambassador Ballroom	11:30 AM to 1:30 PM	Celebrate Exhibitors Lunch	
Regency Ballroom	1:30 PM to 5:00 PM	Advocacy Primer Session: Getting Credit for What We Do in Population H	ealth
	1:30 PM to 1:45 PM	Introduction: Fundamentals of Population Health	John Tomaszewski, MD University at Buffalo
	1:45 PM to 2:25 PM	Healthcare Economics: How Cost Accounting WorksBut Doesn't for Pathology	Khosrow Shotorbani, MBA, MT(ASCP) TriCore Reference Laboratories
	2:25 PM to 2:45 PM	"Counting" Under-Utilization from Diagnostic Errors: Understanding the Cost of Delayed Diagnosis	Michael Laposata, MD, PhD University of Texas Medical Branch
	2:45 PM to 3:05 PM	Extracting Value from Pathology and Clinical Data Through Informatics	Bruce Levy, MD Geisinger Health System
	3:05 PM to 3:25 PM	Benchmarking Data: How Systems Can Enable Better Payment Opportunities for Pathology	David Levine, MD Vizient, Inc.
Ambassador Ballroom	3:25 PM to 3:40 PM	Break, Exhibits, Posters	
Regency Ballroom	3:40 PM to 4:00 PM	The Case of Pharmacy - A Model of Successful Integration into Hospital Systems: Getting Paid for Drug Management	Lucinda Maine, PhD American Association of Colleges of Pharmacy
	4:00 PM to 4:15 PM	21 st Century Biobanking	Helen Moore, PhD National Institutes of Health
	4:15 PM to 5:00 PM	Panel Q & A	Panelists



JULY 24-28, 2017

Omni Shoreham ★ Washington, DC

PDAS PROGRAM * TUESDAY, JULY 24, 2017

LOCATION	TIME	SESSION	SPEAKERS
Ambassador	5:00 PM to	Opening Reception in E	xhibits Ballroom
Ballroom	6:00 PM		
Birdcage	5:00 PM to	Posters available for vi	ewing: See Meeting Guide for Poster Information.
Walk and	6:00 PM		
Regency	5:15 PM to	Posters presented by a	uthors: See Meeting Guide for Poster Information.
Ballroom	6:00 PM		

\star Wednesday, July 25, 2017 \star

LOCATION	TIME	SESSION	SPEAKERS
Forum Room	6:45 AM to 8:00 AM	APC Advocacy Committee Meeting and Breakfast	Private: For Committee Members and Invited Guests
West Registration	7:00 AM to 6:00 PM	Meeting Registration Desk Open: Pick up Meet Section-specific Guide, CME Booklet, Exhibitor Infor Commemorative Program Book and Gala Pass. Mee	rmation, and, if purchased for the Jubilee option,
Ambassador Ballroom	7:00 AM to 6:00 PM	Exhibits Open and Breakfast: Visit throughout t beverages during the Networking Reception at 5:00	· · · · · · · · · · · · · · · · · · ·
Birdcage Walk		Posters available for viewing: See Meeting Guid	de for Poster Information.
Robert's Private Dining Room	9:00 AM to 10:30 AM	SPICE (Spouse and Guest) Hospitality Breakfast for Registered Guests	Badges required (see Meeting Registration Desk to pick up or purchase)
Diplomat Room	8:15 AM to 12:30 PM	Thematic Health Services (Practice) Session	Brian Smith, MD (Moderator) Yale University
	8:15 AM to 8:30 AM	Welcome & Introduction	Tristram Parslow, MD, PhD APC President, Emory University
	8:30 AM to 9:00 AM	Health Care Reform and Physician Leadership: Implications for Pathology	Mark McClellan, MD Duke Margolis Center for Health Policy
	9:00 AM to 9:30 AM		TBD U.S. Department of Health & Human Services
	9:30 AM to 9:45 AM	Keynote Q & A	
	9:45 AM to 10:05 AM	Laboratory Utilization Management at Vanderbilt University Medical Center	Mary Zutter, MD Vanderbilt University
	10:05 AM to 10:25 AM	Use of Laboratory Data to Improve High Value Care in the Diagnosis of Myocardial Infarction	Alan Ducatman, MD West Virginia University
	10:25 AM to 10:45 AM	Improving Test Utilization: The Yale New Haven Health System Experience	Roa Harb, MD Yale University
Ambassador Ballroom	10:45 AM to 11:15 AM	Break, Exhibits, Posters	
Diplomat Room	11:15 AM to 11:35 AM	From "Curb Consults" to an Integrated Diagnostic Consulting Service: A New Role for Clinical Pathologists	Robert Hunter, MD, PhD University of Texas Health Science Center, Houston
	11:35 AM to 12:00 PM	Panel Q & A	Panelists
	12:00 PM to 12:30 PM	The Theranos Scandal Interview by Dr. Parslow, APC President	John Carreyrou The Wall Street Journal



JULY 24-28, 2017

Omni Shoreham ★ Washington, DC

PDAS PROGRAM * WEDNESDAY, JULY 26, 2017

LOCATION	TIME	SESSION	SPEAKERS
Regency	12:30 PM to	Awards Lunch	Tristram Parslow, MD, PhD
Ballroom	1:45 PM	Joint Chairs/PRODS/PDAS/UMEDS/GMEAS	APC President
		Society of '67 Scholars: Names are listed in Prog	ram Book
		Diversity & Inclusion Leadership Program (DILP)) Fellows:
		Gissou Azabdaftari, MD and Diana Cordona, MD	
		Friends of Pathology Award: John Carreyrou	
		PDAS Distinguished Service Award: John Baci	
		Michele D. Raible Distinguished Teaching Awar	d in
		Undergraduate Medical Education: Margret Ma	gid, MD
		Distinguished Teaching Award in Graduate Med	dical Education: Rebecca Johnson, MD
		Distinguished Service Award: David Wilkinson, I	MD, PhD

Diplomat Room	1:45 PM to 5:00 PM	PDAS Sessions	
	1:45 PM to 2:45 PM	Implementation of a Laboratory Information System (LIS)	J. Gary Brown University of Colorado Roseanne Meyer University of Iowa Kelley Suskie University of Rochester
Ambassador Ballroom	2:45 PM to 3:00 PM	Break, Exhibits, Posters	
Diplomat Room	3:00 PM to 4:00 PM	Successful Financial Management of an Academic Pathology Department	Shanker Deonandan Northwell Health
	4:00 PM to 5:00 PM	Administrative Support over More Than One Department	Robert Challender University of Pennsylvania

Ambassador	5:00 PM to	Networking Reception in Exhibits Ballroom
Ballroom	6:00 PM	
Birdcage	5:00 PM to	Posters available for viewing: See Meeting Guide for Poster Information.
Walk and	6:00 PM	
Regency	5:15 PM to	Posters presented by authors: See Meeting Guide for Poster Information.
Ballroom	6:00 PM	

Sessions that are shaded gray are not CME activities.
Sessions not shaded are CME activities.



JULY 24-28, 2017

Omni Shoreham ★ Washington, DC

PDAS PROGRAM * THURSDAY, JULY 25, 2017

LOCATION	TIME	SESSION	SPEAKERS	
West Registration	7:00 AM to 4:00 PM	Meeting Registration Desk Open: Pick up Meeting Packets that include your Meeting Badge and Section-specific Guide, CME Booklet, Exhibitor Information, and, if purchased for the Jubilee option, Commemorative Program Book and Gala Pass. Meeting bags are also an included option!		
Ambassador Ballroom	7:00 AM to 12:30 PM	Exhibits Open and Breakfast: Visit throughout the morning and submit your Prize Drawing card in the Prize Box!		
Birdcage Walk and Regency Ballroom		Posters available for viewing: See Meeting Guide for Poster Information.		
Regency	8:00 AM to	Patricia Thomas Lecture in Leadership Develo	ppment & Diversity	
Ballroom	9:00 AM	Enhancing Scientific Workforce Diversity:	Hannah Valantine, MD, MRCP	
		Imperative for Institutional Excellence	National Institutes of Health	
Robert's	9:00 AM to	SPICE (Spouse and Guest) Hospitality	Badges required (see Meeting Registration	
Private Dining Room	10:30 AM	Breakfast for Registered Guests	Desk to pick up or purchase)	
Regency	9:00 AM to	Thematic Research Session	Fred Sanfilippo, MD, PhD (Moderator)	
Ballroom	12:30 AM		Emory University	
	9:00 AM to 9:30 AM	The Role of Diagnostic Pathology Research in Population Health	Joe Selby, MD, MPH Patient-Centered Outcomes Research Institute	
	9:30 AM to 10:00 AM	Population Health, Technology, and Other Trends Transforming Evidence and Care	Lisa Simpson, MB, BCh, MPH AcademyHealth	
	10:00 AM to 10:20 AM	Keynote Q & A	,	
Ambassador Ballroom	10:20 AM to 10:45 AM	Break, Exhibits, Posters		
Regency Ballroom	10:45 AM to 11:05 AM	Use of Metabolomics and Gut Microbial Profiling in Precision Diagnostics of Type 2 Diabetes in Caribbean Populations	Tore Eid, MD, PhD Yale University	
	11:05 AM to 11:25 AM	How Inkjet Printing Technology Can Defeat Multidrug-Resistant Superbugs	James Kirby, MD Beth Israel Deaconess Medical Center	
	11:25 AM to 11:45 AM	Process Improvements in Biobanking in Partnership with the National Cancer Institute	Chris Andry, PhD Boston University	
	11:45 AM to 12:05 AM	Evolution and Revolution in Anatomic Pathology: Report of a Banbury Conference	John Tomaszewski, MD University at Buffalo	
	12:05 AM to 12:30 PM	Panel Q & A	, , ,	
Diplomat	12:30 PM to	PDAS Business Meeting and Lunch	Martin Lawlor	
Room	1:30 PM		Chair, PDAS	



Empire

Room

5:30 PM to 10:00 PM

ASSOCIATION OF PATHOLOGY CHAIRS 2017 ANNUAL MEETING

JULY 24-28, 2017

OMNI SHOREHAM ★ WASHINGTON, DC

PDAS PROGRAM * THURSDAY, JULY 25, 2017

LOCATION	TIME	SESSION	SPEAKERS
Regency	1:30 PM to	Discussion Group 1:	David Bailey, MD
Ballroom	3:00 PM	Life after the Pathology Chair II:	University of California, San Diego
24		Lessons Learned	Fred Gorstein, MD
			Thomas Jefferson University
			Fred Sanfilippo, MD, PhD
			Emory University
			David Wilkinson, MD, PhD
			Virginia Commonwealth University
Executive	1:30 PM to	Discussion Group 2:	John Baci
Room	3:00 PM	Faculty Mentoring to Accelerate	Boston Children's Hospital
		Professional Development and Promotion	Debra Leonard, MD, PhD
		·	University of Vermont
			Stanley Robboy, MD
			Duke University
Council	1:30 PM to	Discussion Group 3:	Andrea Saenim
Room	3:00 PM	Part A Negotiations	Northwestern University
Senate	1:30 PM to	Discussion Group 4:	Erik Ranheim, MD, PhD
Room	3:00 PM	Integration of AP and CP in Pathology	University of Wisconsin, Madison
		Residency Training	
Palladian	1:30 PM to	Discussion Group 5:	Melissa George, DO
Room	3:00 PM	Faculty Feedback to Residents	Pennsylvania State University
			Tiffany Hebert, MD
			Montefiore Medical Center
Cabinet	1:30 PM to	Discussion Group 6:	Wesley Naritoku, MD, PhD
Room	3:00 PM	Physician Wellness in Pathology: At Risk	University of Southern California
		Residents	Charles Timmons, MD, PhD
			University of Texas Southwestern
Director's	1:30 PM to	Discussion Group 7:	Candice Black, DO
Room	3:00 PM	A Code of Conduct for Pathology Program	Dartmouth-Hitchcock Medical Center
		Directors for Resident Recruitment	Laurie Curtin, PhD
			National Resident Matching Program
			Diane Kowalski, MD
			Yale University
			Douglas Miller, MD, PhD
			University of Missouri
Forum	1:30 PM to	Discussion Group 8:	Jennifer Baccon, MD, PhD
Room	3:00 PM	Encouraging Pathology as a Career Choice	Northeast Ohio Medical University
			Nadeem Zafar, MD
			University of Tennessee
Congressional	3:00 PM to	Corporate Workshop with Reception	Diamond Partner: Inspirata, Inc.
Room	4:30 PM	PathologyNOW: Ushering a New Era in	
		Pathology	[This is not a CME activity]

 \star \star \star \star 50th Anniversary Gala Reception, Dinner and Dancing \star \star \star \star

Attendees who purchased Gala Passes only. Cocktail attire.



July 24-28, 2017 Omni Shoreham ★ Washington, DC

PDAS PROGRAM * FRIDAY, JULY 25, 2017

LOCATION	TIME	SESSION	SPEAKERS
Ambassador	7:00 AM	Breakfast	
Ballroom			
West	7:30 AM to	Meeting Registration Desk and APC Gift Shop Open	
Registration	11:30 AM	Limited editions of APC 50th Anniversary merchandise available!	
Diplomat	8:00 AM to	PDAS Sessions	
Room	11:15 AM		
	8:00 AM to	Project Santa Fe Panel Report	James Crawford, MD (Moderator)
	9:00 AM	(Joint PDAS/Chairs)	Northwell Health
			Michael Crossey, MD, PhD
			TriCore Reference Laboratories
			Myra Wilkerson, MD
			Geisinger Medical Center
			Richard Zarbo, MD, DMD
			Henry Ford Hospital
	9:00 AM to	Development of a Pathology	Andrea Saenim
	10:00 AM	Compensation Plan	Northwestern University
Ambassador	10:00 AM to	Break	
Ballroom	10:15 AM		
Diplomat	10:15 AM to	Best Practices to Provide Admin Support for	Beth Hansell
Room	11:15 AM	Research Faculty	Medical University of South Carolina
Ambassador	11:30 AM to	Farewell Lunch	

Ambassador	11:30 AM to	Farewell Lunch
Ballroom	12:30 PM	Joint PRODS/PDAS/UMEDS/GMEAS

\star \star \star \star \star PDAS Program at the APC 2017 Annual Meeting Adjourns \star \star \star \star \star

Cabinet Room	12:30 PM to 4:30 PM	APC Council and Section Chairs Meeting	For Council Members and Section Chairs (incoming and outgoing)
Executive Room	1:00 PM to 4:00 PM	Training Residents in Genomics (TRIG) and Undergraduate-TRIG (UTRIG) Meeting	TRIG and UTRIG Working Group Members
Lobby	5:30 PM	APC Council, Section Chairs, and Invited Guests: Meet in lobby for dinner transportation	
L'Auberge Chez François	6:00 PM to 9:30 PM	Dinner for APC Council, Section Chairs, and Invited Guests	



Inspirata is helping Department Chairs usher in a new era in pathology.

Inspirata's solution automates the anatomic pathology workflow, providing whole slide imaging, diagnostic cockpits, consultation portal, tumor board support and the construction of a big data repository. With options from start-up packages to our comprehensive Solution-as-a-Service, Inspirata aligns with your budget and adoption goals.

Visit us at APC in Booth #2 to learn more. Be sure to attend our Corporate Workshop on July 27th from 3:00 – 4:30 p.m. in the Congressional Room to discover how Inspirata can help you go digital today.



RECIPIENT OF THE 2016 NORTH AMERICAN TECHNOLOGY INNOVATION AWARD



JULY 24-28, 2017

OMNI SHOREHAM ★ WASHINGTON, DC

★ Poster Listing ★

Posters will be on display throughout the meeting from Tuesday, July 25th at 8:30 am until Thursday, July 27th at 12:30pm. Posters will be presented by author(s) from 5:15pm to 6:00pm on both Tuesday, July 25th and Wednesday, July 26th at the locations indicated. **Reminder:** Poster presenters will be responsible for taking their posters down by 3:00pm on Thursday, July 27th and for return shipment.

Bird Cage Walk Posters

E001 Residents and fellows comprise the inspection team for a CAP self-inspection: An effective way to teach lab management, promote inter-professional collaboration, and prepare residents for practice

Stacy G. Beal, MD; Jesse L Kresak, MD; Tony Yachnis, MD *University of Florida, College of Medicine*

E003 Enhancing Clinical Translation in an Experimental Pathology PhD Training Program

Janet V. Cross, PhD; Christopher Mosaluk *University of Virginia, School of Medicine*

E005 Strategic Approach to Restructuring Surgical Pathology Resident Education in a Subspecialty Practice Model

Aparna Mahajan, MD; Suzanne Selvaggi, MD; Robert Corliss, MD; Sara Gross; Erik Ranheim, MD, PhD *University of Wisconsin, Madison*

E007 Objective Structured Pathology Examination (OSPE): Novel curricular tool for the evaluation of residents in anatomic pathology

Alexander Chan; Dana Warfield; Sondra Zabar; Amy Rapkiewicz NYU Langone Medical Center

E008 Improving Patient Care through Resident Readiness: Pre-AP Call Simulation Workshop

Xinhai Zhang; Summer Blount; Li Lei; Yan Hu; Carol Hollstein; Justin Kerstetter; Mia Perez Loma Linda University

E009 Integration of technological tools in resident and fellow education: the University of California at Davis Health System experience

Hooman H. Rashidi, MD; Kristin A. Olson, MD University of California Davis, School of Medicine

E010 Weekly Clinicopathologic Conferences as a Means of Teaching Gastroenterology Fellows about the Pathologist as Consultant

Kristin A. Olson, MD; Dorina Gui, MD, PhD; Karen Matsukuma, MD, PhD; Tao Wang, MD, PhD; Hooman Rashidi, MD University of California at Davis Health System



JULY 24-28, 2017

OMNI SHOREHAM ★ WASHINGTON, DC

★ Poster Listing ★

Posters will be on display throughout the meeting from Tuesday, July 25th at 8:30 am until Thursday, July 27th at 12:30pm. Posters will be presented by author(s) from 5:15pm to 6:00pm on both Tuesday, July 25th and Wednesday, July 26th at the locations indicated. **Reminder:** Poster presenters will be responsible for taking their posters down by 3:00pm on Thursday, July 27th and for return shipment.

Regency Ballroom Posters

E002 Pathology residents on rounds: What are you doing here?

Stacy G. Beal, MD; Jesse L. Kresak, MD; Tony Yachnis, MD; Vatsal Patel, MD; Jong Taek Kim, MD *University of Florida College of Medicine*

E004 The Role of Quality Management in Quantitative Literacy Training

Samuel B. Reichberg, MD, PhD

Department of Pathology and Laboratory Medicine, Northwell Hofstra School of Medicine

E006 Demystifying Transfusion Medicine for Internal Medicine residents

Carla R. Caruso, MD; Joseph Merlo, MD, PhD; Elizabeth Frauenhoffer, MD; Melissa George, DO Penn State Health

E011 Transfusion medicine education for medical students

Andrew Johnson; Claudia Cohn; Nicole Zantek; Mary Ramey University of Minnesota

P001 Quality improvement intervention for reduction of redundant testing

Alan Ducatman, MD, MS; Barbara Ducatman, MD; Danyel Tacker, Ph.D; Peter Perotta, MD West Virginia University

P002 Laboratory Utilization Management at Vanderbilt University Medical Center

Julie Field, PhD; Megan Youngblood, MBA; Dikshya Bastakoty, PhD; Cristina Pacheco, MD; Laura Fairbrother, MS, LCGC; Adam Seegmiller, MD, PhD; Mary Zutter, MD, PhD; Alexandra Kovach, MD; Gordon Bernard, MD *Vanderbilt University*

P003 Title: Improving American Healthcare through Laboratory Leadership: A Project SantaFe Report

James M Crawford, MD, PhD; Khosrow Shotorbani, MBA, MT (ASCP); Guarav Sharma, MD; Michael Crossey, MD, PhD; Tarush Kothari, MD, MPH; Nancy Fisher, MBA

Hofstra Northwell School of Medicine; TriCore Laboratories; Henry Ford Health Laboratories;

P004 Improving Test Utilization: The Yale-New Haven Health System Experience

Roa Harb; Marie Landry; Scott Sussman; Jeff Cotton Yale University School of Medicine, New Haven

P005 Shared Decision Making Between Payers, Pathologists, and Providers in Areas of Complex Genetic Testing

Sheila M Dobin, PhD; David R Krauss, MD; Angela Soto, MS; Arundhati Rao, MD, PhD Scott & White Medical Center-Temple

P006 From internal operations to HEDIS to payors, a laboratory data lake that maximizes value from pathology results

Liya Lomsadze, Tylis Y Chang MD

Department of Pathology, Northwell Health



JULY 24-28, 2017

OMNI SHOREHAM ★ WASHINGTON, DC

★ Poster Listing ★

Posters will be on display throughout the meeting from Tuesday, July 25th at 8:30 am until Thursday, July 27th at 12:30pm. Posters will be presented by author(s) from 5:15pm to 6:00pm on both Tuesday, July 25th and Wednesday, July 26th at the locations indicated. **Reminder:** Poster presenters will be responsible for taking their posters down by 3:00pm on Thursday, July 27th and for return shipment.

Regency Ballroom Posters

P007 From "curb consults" to an integrated diagnostic consulting service: A new role for clinical pathologists.

Semyon A Risin, MD, PhD; Lei Chen, MD; Amer Wahed, MD; Andy ND Nguyen, MD; Graham V Segal, MD; Robert L Hunter, MD, PhD

University of Texas -Houston McGovern Medical School

P008 Harnessing laboratory data to identify undocumented sepsis cases eligible for risk stratification

Liya Lomsadze, Stefan Juretschko PhD, Tylis Y Chang MD, Greg Berry PhD

Department of Pathology and Laboratory Medicine, Hofstra Northwell School of Medicine, Northwell Health Laboratories

P009 Heparin-induced Thrombocytopenia, It's Time for Intervention: Uncovering Inappropriate Testing and Management Practices

Ryan S Okal, MD; Megan Bodge, PharmD, BCOP; Jeffrey A Vos, MD West Virginia University

P010 Improving Time-in-Therapeutic Range for Warfarin Anticoagulation: Role of Pathology in an Enterprise-Wide Standardization Effort

Tarush Kothari, MD, MPH, Alexander Spyropoulos, MD; Maria Vega, NP; David Rosenberg, MD; Carol Patrick RN, MBA; Elissa Dipasquale, PharmD; Daniel Kim, MBA.

Hofstra Northwell School of Medicine, Northwell Health Laboratories, Lake Success, NY

P011 Creation of a Pathology Informatics Group in an Academic Department of Pathology: Prioritization of Work Effort

Rachel Robbins, MD; Tylis Chang, MD; Tarush Kothari, MD, MPH; Liya Lomsadze; Yehuda Jacobs; Kalpana Reddy, MD; Claudine Alexis; Dwayne Breining, MD; James M Crawford, MD, PhD.

Hofstra Northwell School of Medicine

P012 The Financial Costs of Emergency Room Admissions by Pathophysiological Categories in a Large Urban/Suburban Integrated Healthcare System

Liya Lomsadze, Tylis Y Chang, Gregory Berry, Reeti Khare

Department of Pathology and Laboratory Medicine, Hofstra Northwell School of Medicine, Northwell Health Laboratories

R001 Ubiquitous and Continuous Diagnostics and Wellness Monitoring

Robin A. Felder PhD

University of Virginia, School of Medicine, Department of Pathology

R002 Evolution and Revolution in Anatomic Pathology: Report of a Banbury Conference

John Tomaszewski, James M Crawford

R003 How Inkjet Printing Technology Can Defeat Multidrug-Resistant Superbugs

James E Kirby, MD; Kenneth P Smith, PhD; Thea Brennan-Krohn, MD

Beth Israel Deaconess Medical Center



July 24-28, 2017 Omni Shoreham ★ Washington, DC

★ POSTER LISTING ★

Posters will be on display throughout the meeting from Tuesday, July 25th at 8:30 am until Thursday, July 27th at 12:30pm. Posters will be presented by author(s) from 5:15pm to 6:00pm on both Tuesday, July 25th and Wednesday, July 26th at the locations indicated. **Reminder:** Poster presenters will be responsible for taking their posters down by 3:00pm on Thursday, July 27th and for return shipment.

Regency Ballroom Posters

R006 Pathology plays a Key Role in Supporting Hepatitis C Virus Screening at a Safety Net Hospital

Chris Andry, MPhil, PhD; Nancy S Miller, MD; Elissa Perkins, MD; Jon Hall, MPH; Joshua Hartman, MPH; David Twitchell, PharmD; Beverley Orr; Graziella Haddad; Brittney Mailhot; Anne Wallbillich; Daniel Remick, MD; Erin Fenton; Neil O'Neill, Thomas Maher, A Boston University Medical Center

R007 Use of Metabolomics and Gut Microbial Profiling in Precision Diagnostics of Type 2 Diabetes in Caribbean Populations

Harb R; Herzog R; Kriegel M; Oladele C; Nunez-Smith M; Eid T; Martin Kriegel, MD, PhD Yale University School of Medicine

R008 Electronic Medical Record and Clinical Laboratory Data Integration for Real-Time Quality Management

Brian Smith MD, Wade L. Schulz MD PhD, Richard Torres MD MS, Thomas JS Durant MD Yale University School of Medicine, Department of Laboratory Medicine

R009 Process Improvements in Biobanking in Partnership with the National Cancer Institute

Cheryl Spencer, MA; Robert Pistey, MD; Joel Henderson, MD; Ping Guan; Helen M Moore, PhD; Daniel Remick, MD; Chris Andry, MPhil; Elizabeth Duffy, MA *Boston University*

R010 The Up- and Down-Stream Impact of Weekend Hospital Discharges


Samuel B. Reichberg , Liya Lomsadze, and Tylis Y. Chang Department of Pathology and Laboratory Medicine, Northwell Hofstra School of Medicine



July 24-28, 2017 Omni Shoreham ★ Washington, DC

★ Notes ★





A flexible powerful suite of software to quantify relevant tissue properties in a fast, objective and reproducible way.

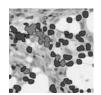


BIOTOPIX™

BASIC RESEARCH

Research as a business is risky - get accurate quantiative data to make the right decision.

Minimize risk, improve results, save time.



ONCOTOPIX®

CANCER RESEARCH

Unlock the potential of digital pathology for cancer research - increase productivity, and deliver consistent, **high quality results.**

Visit our booth - Challenge the computer

Visit us at our booth, take the challenge, and receive a drink coupon!

Ki-67 Counting - human eye against machine

Evaluate inconclusive HER2 cases prior to APP analysis

PATHPrimer



PATHPrimer is the most valuable educational resource you can employ in your pathology department today.

PATHPrimer draws upon the knowledge and expertise of thought leaders in pathology to deliver the most comprehensive pathology curriculum available including both anatomic and clinical information.



Performance Tracking

See how individual residents are performing, how residents in a specific program year are performing as a group, and how residents are performing compared to peers around the world.



Time Savers

Use printable reading lists, department implementation suggestions, and recommendations on how to integrate your resident tracking software.



Reporting and Documentation

Review key performance indicators for individual residents, such as time spent reading topics, number of questions taken, and average quiz performance statistics to help gauge and document resident progress.

Visit Elsevier at booth #8 in the Ambassador Ballroom for access to a free trial of PATHPrimer.

Discover how pathology can enable precision

medicine

Personalized medicine is more than just a test. It is about building a comprehensive picture of the patient. Philips' digital pathology solutions help pathologists to use multiple data sources, streamline workflow, share and collaborate. This can ultimately help you to get deeper insights into a patient's condition than ever before.

innovation #you



Attend our workshop

Philips IntelliSite Pathology Solution is the first digital pathology system that can be used for primary diagnostics in the US. Hear from experts about "The Transition to 100% Digital Primary Diagnosis". Monday July 24th - Time: 5.30 - 7.00 pm

Location: Executive Room Omni Shoreham Hotel, Washington DC

Visit us at Philips booth #7





ASSOCIATION OF PATHOLOGY CHAIRS 2017 ANNUAL MEETING JULY 25-28, 2017

OMNI SHOREHAM ★ WASHINGTON, DC

THANK YOU TO OUR 2017 PARTNERS & EXHIBITORS!

DIAMOND PARTNER



PLATINUM PARTNERS







GOLD PARTNERS







EXHIBITORS

























