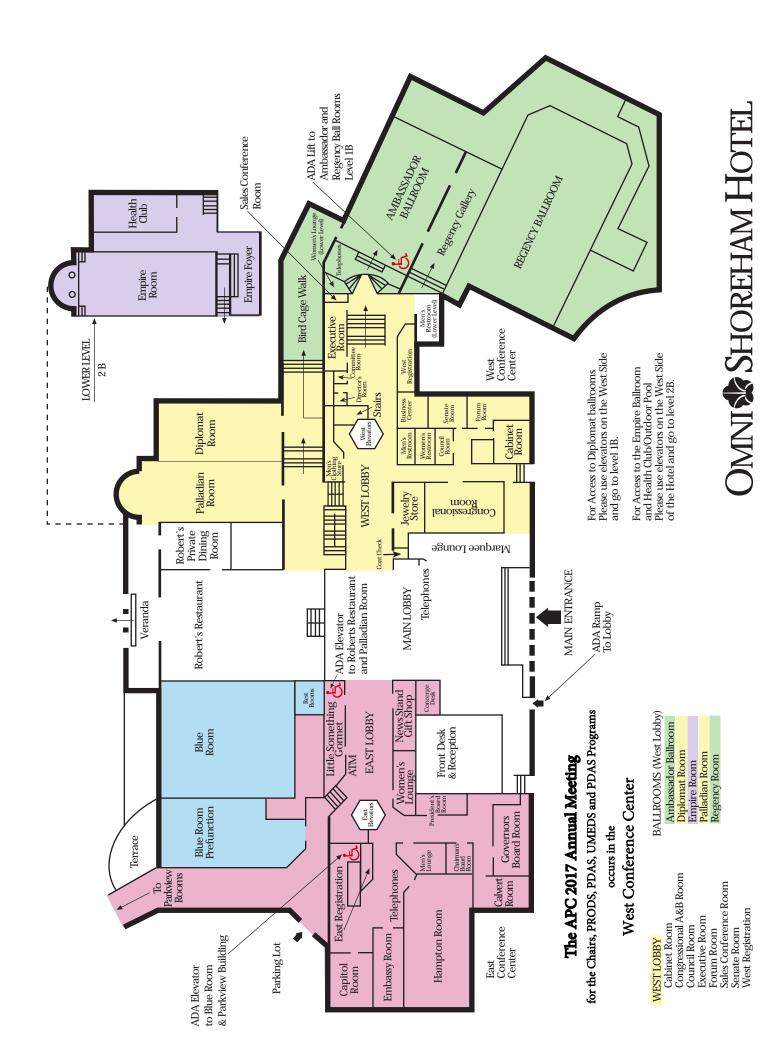


MEETING GUIDE: UMEDS PROGRAM

ASSOCIATION OF PATHOLOGY CHAIRS 50TH ANNIVERSARY MEETING JULY 24 - 28, 2017 ★ WASHINGTON, DC

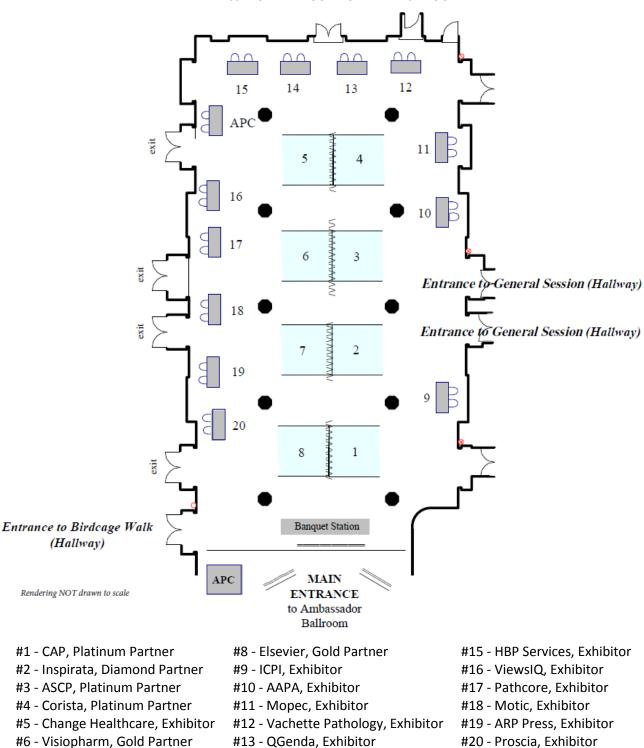




#7 - Philips, Gold Partner

ASSOCIATION OF PATHOLOGY CHAIRS 2017 ANNUAL MEETING

JULY 24-28, 2017 Omni Shoreham ★ Washington, DC



#14 - Olympus, Exhibitor

★ AMBASSADOR BALLROOM FOR EXHIBITS PROGRAM ★



JULY 24-28, 2017 OMNI SHOREHAM ★ WASHINGTON, DC

★ CORPORATE WORKSHOP PROGRAM ★

Monday, July 24, 2017 | 5:30 PM to 7:00 PM | Executive Room | This is not a CME activity.

Corporate Workshop with Reception Sponsored by Gold Partner: **Philips Digital Pathology Solutions**

Empowering Laboratories to Harness the Potential Offered by Digitalization: The Transition to 100% Digital Primary Diagnosis: The histopathologist has a pivotal role to play in the drive towards delivering personalized, targeted therapies, especially for cancer patients. However, increased efficiency and more precise diagnostics are crucial to achieving what is being demanded. The discipline needs to become increasingly quantitative – and digitalization may have the answer. In this workshop we would like to discuss all elements of the transition to a fully digital pathology lab.

Tuesday, July 25, 2017 | 7:00 AM to 8:30 AM | Diplomat Room | This is not a CME activity.

Corporate Workshop with Breakfast Sponsored by Platinum Partner: Corista

Digital Pathology and Artificial Intelligence: Keith Kaplan, M.D., will moderate this session that begins with Alex Baras, M.D., PhD presenting the strategy, approaches and implementation of digital pathology at Johns Hopkins. The second presentation features David Wilbur, M.D., Senior Medical Scientist, Corista and Pathologist and Director of Clinical Imaging, Massachusetts General Hospital together with Eric Wirch, CTO Corista, and Nigel Lee, PhD, Corista's Senior Algorithmic Officer. Together, they will detail Corista's investigation and application of machine learning in the identification of important histologic features for rapid and efficient presentation to working pathologists. This opening seminar is sure to set the stage for an information-rich event.

Thursday, July 27, 2017 | 3:00 PM to 4:30 PM | Congressional Room | This is not a CME activity.

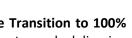
Corporate Workshop with Reception Sponsored by Diamond Partner: Inspirata, Inc.

PathologyNOW: Ushering in a New Era in Pathology

The first FDA clearance for primary diagnosis from digital images is here, and the James Comprehensive Cancer Center at The Ohio State University and Inspirata have successfully implemented a slide scanning facility with the largest and most diverse set of whole slide imaging devices in the world. Pathologists at the James are beginning to do digital reads using Inspirata's Diagnostic Cockpit, making digital pathology a reality today. Inspirata is hosting four sessions over 90 minutes on July 27 from 3:00 PM to 4:30 PM to share how you can go digital today. Hear directly from:

- Mark Lloyd, Ph.D. Going Digital: What Are My Options?
- Sunil Singhal PathologyNOW: The Art of Execution •
- Anil Parwani, M.D., Ph.D., M.B.A. Lessons Learned
- Wendy Frankel, M.D. What This Will Bring





PHILIPS





JULY 24-28, 2017 Omni Shoreham ★ Washington, DC

DAILY NAVIGATION AT-A-GLANCE OVERVIEW

★ MONDAY, JULY 24, 2017 ★

	Exhibits	PLA Only	Meeting Registration
8:00 AM		Pathology Leadership Academy (Diplomat Ballroom) Paid registrants only	
3:00 PM			Meeting
4:00 PM	Exhibitor Install (Ambassador		Registration open at the
5:00 PM	Ballroom)		West Registration Desk (past the West
5:30 PM	Corp		Elevators after you
6:00 PM	Workshop: Philips (Executive Room)		turn right from the Main Lobby)
6:30 PM		PLA Dinner (Offsite: Ruth's Chris)	
7:00 PM		Paid registrants	
8:00 PM 8:30 PM		only	
9:00 PM	Ballroom)		
10:00 PM			

NOTE: Color coding on these daily schedules do NOT correspond to the Omni Shoreham hotel floorplan colors! Refer to the detailed Program in this Meeting Guide for exact times, speakers, presentations, and breaks.



JULY 24-28, 2017

Omni Shoreham \star Washington, DC

DAILY NAVIGATION AT-A-GLANCE OVERVIEW

★ TUESDAY, JULY 25, 2017 ★

	Exhibits	Chairs	PRODS	PDAS	UMEDS	GMEAS	Ancillary
7:00 AM			Corp Worksh	op: Corista			Society of
7:30 AM							'67 Scholars
			Break				Welcome
7:45 AM							Breakfast 7:00-8:30
8:00 AM							(Cabinet
0.00 AW							Room)
8:15 AM							,
		Chairs Boot					
8:30 AM		Camp					
9:00 AM	Exhibits	(Executive Room)					
	(Ambassador	Room			Full late		
9:30 AM	Ballroom) Posters			(Am)	Exhibits bassador Ball	room)	
10:00 AM	(Bird Cage			(600	Posters	looning	
	Walk,			(Bird Cage	Walk, Regend	cy Ballroom)	
10:15 AM	Regency						
10:30 AM	Ballroom)						
11:00 AM							
11:15 AM							
11:30 AM	Celebrate			1			
12:00 PM	Exhibitors Lunch	Lunch		Calul	anto Establish	and Lunch	
12:15 PM	(Ambassador	(Executive	PRODS Council Meeting/Lunch		rate Exhibito nbassador Bai		
	Ballroom)	Room)	(Cabinet Room)	(All		intooniny	
12:30 PM			(,				
1:00 PM				1	Course	New Program	
1:15 PM					Directors	Coordinator	
1:30 PM		Advocacy	Advocacy	Advocacy	Workshop	Boot Camp	
1:45 PM		Primer	Primer	Primer	(Diplomat Room)	(Congressional Room)	
1.40 P M	Exhibits	(Regency	(Regency	(Regency	Roomy	Koomy	
	(Ambassador	Ballroom)	Ballroom)	Ballroom)			
2.00 00.0	Ballroom)						
2:00 PM	Posters						
2:30 PM	(Bird Cage						
3:00 PM	Walk,						
3:30 PM	Regency Ballroom)						
4:00 PM	Baintooning						
4:30 PM							
5:00 PM		Onen	ing Reception, Ex	chibits and P	osters)		
5:30 PM		•	Ballroom, Regend			lk)	
		Academic			PCME		
6:00 PM		Pathology			Editors		
6:30 PM		Editorial			Dinner (m(AD Cr)		
		Board Dinner (Executive	PRODS		(w/AP Ed Board in		
7:00 PM		Room)	Council Plus Dinner		Executive		
7:30 PM			Oinner (offsite:		Room)		
8:00 PM 8:30 PM			Petits Plats)				
9:00 PM							

JULY 24-28, 2017

Omni Shoreham ★ Washington, DC

DAILY NAVIGATION AT-A-GLANCE OVERVIEW

★ WEDNESDAY, JULY 26, 2017 ★

	Exhibits	Chairs	PRODS	PDAS	UMEDS	GMEAS	Ancillary
7:00 AM 7:30 AM 7:45 AM		Advocacy Cmte Meeting/Brkfst (Forum Room)	New PRODS with Council Breakfast (Cabinet	Breakfast (Ambassador Ballroom,	New UMEDS with Council Breakfast	Breakfast (Ambassador Ballroom, Bird Cage Walk)	
8:00 AM			Room)	Bird Cage	(Senate Room)	Plenary	
8:15 AM	Exhibits (Ambassado r Ballroom)	Thematic Health		Walk)	Integrated	Topics (Congressional Room)	
8:30 AM	Posters	Services (Practice)		Health Services	Curriculum (Executive		SPICE Group
9:00 AM	(Bird Cage	Session		(Practice)	Room)		Breakfast
9:30 AM	Walk, Regency	(Diplomat Room)	New PRODS Boot Camp	Session (Diplomat			9:00-10:30 (Robert's
10:00 AM	Ballroom)		(Palladian	Room)			Private Dining Room)
10:15 AM 10:30 AM			Room)				Koomj
11:00 AM							
11:15 AM							
11:30 AM							
12:00 PM							
12:15 PM							
12:30 PM				wards Lunch			
1:00 PM				gency Ballroor	n)		
1:15 PM				- ·	·		
1:30 PM							
1:45 PM		Thematic Education Session (Palladian Room)	Thematic Education Session (Palladian	PDAS Topics (Diplomat Room)	Thematic Education Session (Palladian	Plenary Topics (Congressional	
2:00 PM			Room)		Room)	Room)	
2:30 PM							
3:00 PM							
3:30 PM							
4:00 PM							
4:30 PM							
5:00 PM		Network	ing Reception,	Exhibits, and	Posters		
5:30 PM		(Ambassador Bal					
6:00 PM		Senior Fellows	Pathology				
6:30 PM		Meeting and Dinner	Roundtable Dinner/		UMEDS Council	CAP Mixer for GMEAS	
7:00 PM		(Forum Room)	Meeting (Robert's		Dinner	(Off-site:	
7:30 PM			Private Dining		(Senate Room)	Lebanese Tawaraa)	
8:00 PM			Room)			Taverna)	



JULY 24-28, 2017

Omni Shoreham ★ Washington, DC

DAILY NAVIGATION AT-A-GLANCE OVERVIEW

\star Thursday, July 27, 2017 \star

	rub (b)					00000			0000		CALAC	A set line of
	EXHIDICS	CUAIRS	S			PRODS			PDAS	UMEDS	GIMEAD	Ancillary
6:45 AM		APC LD&D Cmte			APCFD	APC FDAHC Mtg and Brkfst	Brkfst					
7:00 AM		Mtg and Brkfst (Forum Room)			2	(Senate Koom)			A)	Breakfast (Ambassador Ballroom)	Ĩ	
7:45 AM												
8:00 AM		Thomas Lecture (Regency Ballroom)	Lecture allroom)		Th (Re)	Thomas Lecture (Regency Ballroom)	a Ē		Thomas Lecture	Thomas Lecture (Regency		
8:30 AM	Exhibits (Ambassador								(Regency Ballroom)	Ballroom)	Plenary Topics (Congressional	
0.00 AAA	Ballroom)	Thematic Recearch Section	arch Saccion			EDAe			Thematic		Room)	SDICE Ground
9:30 AM	Posters (Bird Cage	(Regency Ballroom)	Salfroom)		(Pal)	Palladian Ballroom)	Ē		Research	- 402		Breakfast
_	Walk, Regency Ballroom)								Session (Recency	Palladian		9:00-10:30 (Robert's
10:00 AM									Ballroom)	Ballroom)		Private
10:15 AM												Dining Room)
10:30 AM						Updates				UMEDS Topics		
11:00 AM					(Pal)	(Palladian Ballroom)	Ē			(Executive Room)	Updates	
11:30 AM											(Palladian Koom)	
12:00 PM	Exhibits are									UMEDS Business		Society of
12:15 PM	dismantled				PROD	PRODS Business Lunch	nch			Lunch	GMEAS Business	'67 Scholars
12:30 PM		Chairs Business Lunch	vess Lunch		(Pal	(Palladian Ballroom)	Ē		PDAS Business	(Executive Room)	Lunch	(TBD)
		(Kegency Ballroom)	sallroom)						Diplomat		(Congressional Room)	
MI 00:T									Ballroom)			
1:15 PM			i									
1:30 PM		Discussion	Discussion	Discussion	Discussion	Discussion Geometree	Discussion Group #6:	Discussion		Discussion		
1:45 PM		Life after Chair	Faculty	Part A	Integration	Faculty	Physician	Code of		Recruiting		
M-1 00-7		(Regency Ballroom)	rientoing (Executive Room)	Negotiations (Council Room)	AP/CP (Senate Room)	Feedback (Palladian Ballroom)	Wellness (Cabinet Room)	Conduct (Director's Room)		USMG (Forum Room)		
2:30 PM												
3:00 PM												
3:30 PM	Con	Corp Workshop: Inspirata	rata		4	PIER Workshop						
4:00 PM		Congressional Koon	Ê			(Diplomat)						
4:30 PM												
MI 00:5												
		General	General Reception (Gala attendees only)	attendees only)					Presider	Presidents Reception		
6:00 PM			(Empire Ballroom Patio)	n Patio)					(by invi	(by invitation only)		
6:30 PM												
7:00 PM					ľ							
7:30 PM				Atte	uc q ohv səbn	urchased Ga	purchased Gala Passes only.	Junner Junnersary gala Junner Attendees who purchased Gala Passes only. Cocktail Attire.	ire.			
8-30 PM						Empire Patio	(Empire Patio and Ballroom)					
9:00 PM						Swing/Jazz N	Swing/Jazz Music/Dancing	ba				
9:30 PM												
10:00 PM												



JULY 24-28, 2017

Omni Shoreham \star Washington, DC

DAILY NAVIGATION AT-A-GLANCE OVERVIEW

★ FRIDAY, JULY 28, 2017 ★

						00000	37.00			CALAC	
			Chairs			PRODS	PDAS	ON	UMEDS	GMEAS	Ancillary
7:00 AM											Scholars
7:30 AM						Breakfast (Ambassador Ballroom)	fast Ballroom)				7:00-8:00
7:45 AM											(Icxecutive Room)
8:00 AM		Pre Dip	Project Santa Fe (Diplomat Ballroom)	ta Fe room)		ACGME (Palladian Room)	Project	Congressional A 8:00-8:30	Congressional B	ACGME (Palladian Room)	
							Santa re (Diplomat	1. Communicating	2. Transforming		
8:30 AM							Room)	8:35-9:05 3. Creating	4. Sketchy Path		
9:00 AM	UME	GME	R	Research			compensatio	9:10-9:40	6. Active Learning		
9:30 AM		Cmte (Senate	Cmte (Forum	Cmte (Cabinet			(Diplomat	0.41 40.41			
10:00 AM	Room)	Room)	Room)	Room)		ABP, ASCP, RISE,	Best Practices	1. Communicating	4. Sketchy Path	ABP, ASCP, RISE,	
10:15 AM			Break			FIEK, IKIG, ICPI, FDAHC, GME	Admin Support	10:20-10:50		FIER, IRIG, ICPI, FDAHC, GME	
10:30 AM						(Palladian Room)	(Diplomat Room)	5. Writing	2. Transforming	(Palladian Room)	
11:15 AM	Program S includi	teering Co ne APC Con	Program Steering Committee Meeting, including APC Committee Chairs.	Aeeting, Jairs.	Networking Forum and			10:55-11:25 3. Creating	6. Active Learning		
11:30 AM	10	30-12:30	10:30-12:30 with lunch		Lunch						
12:00 PM 12:15 PM		(Cabinet Room)	Room)		Room)			Farewell Luncn (Ambassador Ballroom)	(moc		
	APC C	ouncil an	id Section	APC Council and Section Chairs Meeting	Aeeting						
12:30 PM		9	(Cabinet Room)	(mo							
1:00 PM											
1:15 PM											
1:30 PM											
1:45 PM						TRIG/U-TRIG		TRIG/U-TR	TRIG/U-TRIG Meeting		
						Meeting 1-00-4-00pm		1:00-4	1:00-4:00pm		
2:00 PM						(Executive Room)		(Executi	(Executive Room)		
2:30 PM											
3:00 PM											
3:30 PM											
4:00 PM											
4:30 PM											
5:00 PM		Meet	Meet in Lobby (5:30pm)	5:30pm)							
5:30 PM		Sh	Shuttle Departs	parts							
6:00 PM	APC (Council a	nd Sectio	APC Council and Section Chairs Dinner	Dinner						
6:30 PM											
7:00 PM											
7:30 PM											
8:30 PM											
00:00 PM											

corista



Association of Pathology Chairs

Congratulating APC for 50 Years of Leadership and Service in Pathology

Corista is realizing the full potential of Digital Pathology with a comprehensive clinical workflow suite, international teleconsults, integrated LIS, and image analytics across any scanner.

This is Integrated Pathology[™]

Accessible

Intuitive



Visit Us at Booth #4

Collaborative

Integrated

JULY 24-28, 2017 OMNI SHOREHAM ★ WASHINGTON, DC

\star Exhibit Hours in the Ambassador Ballroom \star

Tuesday, July 25: 8:30am - 6:00pm Wednesday, July 26: 7:00am - 6:00pm 7:00am - 12:30pm Thursday, July 27:

DIAMOND PARTNER

Inspirata, Inc.: www.inspirata.com

Inspirata® automates the anatomic pathology workflow with whole slide imaging, diagnostic cockpits and consultation portals. With start-up packages to a comprehensive Solution-as-a-Service, we align with your budget and timeframe. Attend our Corporate Workshop, "Ushering in a New Era in Pathology," in the Congressional Room at 3:00pm-4:30pm on July 27 to hear about how we're helping The James transition to a digital workflow.

PLATINUM PARTNERS

American Society for Clinical Pathology (ASCP): www.ascp.org

ASCP is the world's largest professional membership organization for pathologists and laboratory professionals. Our mission is to provide excellence in education, certification and advocacy on behalf of patients, pathologists and laboratory professionals across the globe. With more than 100,000 members, the society's influence has guided the application and evolution of the pathology and laboratory medicine specialty since 1922.

College of American Pathologists: <u>www.cap.org</u>

As the world's largest organization of board-certified pathologists and leading provider of laboratory accreditation and proficiency testing programs, the College of American Pathologists (CAP) serves patients, pathologists, and the public by fostering and advocating excellence in the practice of pathology and laboratory medicine worldwide. The CAP laboratory accreditation, more than 55 years old, currently accredits approximately 8,000 laboratories.

Corista: www.corista.com

Corista's DP3[®] software suite is helping leading hospitals harness the power of digital pathology to streamline workflow, establish telepathology relationships, and leverage advanced image analytics. DP3 is the only vendor-agnostic digital pathology platform offering a universal viewer to support synchronous, remote international consultation, while seamlessly auto-accessioning and integrating every whole-slide, gross, and static image with data from any LIS.

Booth #3

Booth #4

Booth #1

Booth #2



Elsevier: www.elsevier.com Elsevier is a global information analytics company that helps institutions and professionals progress

Philips Digital Pathology Solutions: www.usa.philips.com/healthcare/solutions/pathology Booth #7 Philips IntelliSite Pathology Solution speeds and simplifies access to histopathology information across your organization and beyond to help your staff work more efficiently. As the first and currently only digital pathology solution in the U.S. to be marketed for primary diagnostic use, the technology can aid pathologists to view and diagnose digital images of surgical pathology slides.

Visiopharm Corporation: www.visiopharm.com

Visiopharm image analysis driven Quantitative Digital Pathology has become the preferred solution for leading biopharmaceutical companies, CROs, academic medical centers, research institutes, and hospitals all over the world. Recently, Visiopharm has expanded with VirtualDoubleStaining™ algorithms for automated tumor identification and Oncotopix® Diagnostics for cancer diagnostics, all of which is for CE-IVD application and works in a LIS driven workflow.

American Association of Pathologists' Assistants: www.pathassist.org

The American Association of Pathologists' Assistants is dedicated to furthering the PA profession by providing members with targeted CE, professional support, and advocacy. Over 1700 certified and exam eligible members have met the highest standards for education and training in surgical and autopsy pathology, ensuring your pathology laboratory is meeting the standards of accreditation, licensing, and expectations of medical staff.

EXHIBITORS

American Registry of Pathology/ARP Press: www.arppress.org

American Registry of Pathology (ARP) is a not-for-profit organization founded in 1921 and chartered by Congress in 1976 to serve civilian and military medical scientific communities. ARP Press, a division of ARP, is the publishing arm of the Armed Forces Institute of Pathology (AFIP) Atlas of Tumor and Non-Tumor Pathology.

Change Healthcare: www.mckesson.com/bps

Change Healthcare (formerly McKesson Business Performance Services) is an experienced provider of revenue cycle management services, including: coding, regulatory compliance and billing; patient access services; value-based care services and more for hospitals, health systems and physicians nationwide. We offer a comprehensive portfolio of revenue cycle solutions, practice management services and advanced technology to help our clients achieve better business health.

science, advance healthcare and improve performance for the benefit of humanity.

Association of Pathology Chairs 2017 Annual Meeting

JULY 24-28, 2017 OMNI SHOREHAM ★ WASHINGTON, DC

GOLD PARTNERS



Booth #6

Table #10

Table #19

Booth #5

Booth #8

JULY 24-28, 2017

OMNI SHOREHAM ★ WASHINGTON, DC

EXHIBITORS

HBP Services, Inc.: www.hbpworld.com

HBP Services provides consulting services tailored to each academic practice. We challenge Pathologists to explore unique income opportunities and maximize third party reimbursement. HBP consults in areas such as Part A performance incentives, development of practice plans, third party negotiations and billing system audits.

Intersociety Council for Pathology Information (ICPI): www.pathologytraining.org Table #9

ICPI is a nonprofit educational organization that serves as a central source of information about careers in pathology. ICPI publishes the Directory of Pathology Training Programs and the Pathology: A Career in Medicine, supports Pathology Medical Student Interest Groups, travel awards, and the Pathology Student Honor Society, which recognizes outstanding medical students in the discipline of pathology.

Mopec: www.mopec.com

Mopec provides American-made equipment and laboratory products to the pathology, histology, autopsy and mortuary industries. Founded in 1992, Mopec solutions are among the very best as demonstrated by the vast number of installations in America's top healthcare institutions and facilities. Our reputation, which continues to grow worldwide, is built on decades of superior customer service specializing in consultation and customization.

Motic Instruments Inc.: www.motic.com

Pathology is increasingly going digital with pathologists needing a fast and easy way to digitize slides. The new Motic EasyScan WSI digital slide scanner provides an effective solution with a shared image database, effective global information sharing, secure storage of slide information, and comprehensive slide imaging software. Schedule a visit to the Motic booth for a demo.

Olympus Americas Inc.: www.olympusamerica.com

Olympus is an international precision technology leader operating in industrial, medical, academic, and consumer markets, specializing in optics, electronics, and precision engineering. As a subsidiary of Olympus Corporation, Olympus Corporation of Americas' core product lineup comprises clinical, educational, and research microscopes, nondestructive testing equipment, and analytical instruments, all designed with an unwavering commitment to enhancing people's lives.

Pathcore Inc.: www.pathcore.com

Pathcore, provides a secure, browser-based platform for sharing, analyzing and managing pathology images. Our modern, easy to use platform lets teams create, analyze, and share data right on the web browser. Its custom metadata system and advanced search capabilities allow for comprehensive analysis and reporting. It comes with a flexible archiving system and an intuitive whole slide image viewer.

Proscia: www.proscia.com

Proscia was founded by a team out of Johns Hopkins, Moffitt Cancer Center, and the University of Pittsburgh to improve clinical outcomes and accelerate breakthroughs in the fight against cancer. Using computing technologies that turn data into valuable insights in the fight against cancer, Proscia is improving the speed and quality of pathology diagnostics and research.

Table #18

Table #17

Table #14

Table #20

Table #11

Table #15

JULY 24-28, 2017

OMNI SHOREHAM ★ WASHINGTON, DC

EXHIBITORS

QGenda LLC: www.qgenda.com

QGenda is the #1 cloud-based, automated physician scheduling software. Since its launch in 2006, QGenda has grown to serve more than 1,500 customers in over 30 medical specialties across 5,000 hospitals. Leading physician groups, hospitals, academic medical centers, and enterprise health systems use QGenda to optimize their workforce which allows them to provide the best possible patient care.

Vachette Pathology: www.vachettepathology.com

If you're struggling to understand CMS's new Merit-based Incentive Payment System, or are noticing discrepancies in your billing, now is the time to call Vachette Pathology for assistance. Vachette is a revenue auditing and practice management firm that works with more than 95 pathology groups nationwide. Call us today at 517-486-4262 or visit us online at vachettepathology.com.

ViewsIQ Inc.: www.viewsiq.com

ViewsIQ is a medical technology company, digitizing microscopic samples to disrupt the pathology practice – the last remaining medical imaging field to go digital. ViewsIQ's Panoptiq system is the first software-based approach, allowing seamless integration into a pathologist's workflow and removal of the cost barrier to digital imaging. Clinicians can offer expert diagnostic care to patients virtually anywhere in the world.

Table #13

Table #12

Table #16



STRONGERTOGETHER

Discover ASCP

Solutions for program directors and residents



RISE FIRST, launched in 2014, is the early evaluation exam created for incoming residents just starting their first year of residency.



ASCP PRISE 2017 gives residents online access to hundreds of multiple-choice questions that are case-based, many with images, educational feedback, and references. Question format based on RISE. 750 study questions covering more than 25 topic areas!



RISE PLUS ensure your residents have the competitive edge they need with top-rated education tools, offered at a significant discount for residency programs. *60% of US-based residency programs are currently enrolled in **RISE PLUS**—renew or enroll now for 2018 for all of your residents.

*In addition to RISE, residents will receive access to PRISE 2017 and PRISE 2018 (Available January 2018) and LMU Fundamentals.





LAB MANAGEMENT UNIVERSITY

Lab Management University (LMU) is a self-paced certificate program that improves competency in laboratory management, with customizable options for all skill levels, with more than 13,000 participants worldwide. This includes 30 courses from LMU Fundamentals, included with RISE PLUS 2018. LMU courses now meet levels 1, 2 and 3 for many of the ACGME Milestones.



The University of Pathology Informatics (UPI), is a new self-paced online certificate program leveraging case-based learning to develop critical knowledge of informatics concepts. With UPI, participants learn how informatics can be leveraged to increase quality, specimen throughput, and patient safety while controlling costs in the laboratory.

Visit the **ASCP booth** to learn more about these and other valuable programs.

www.ascp.org

Continuing Medical Education (CME) Information





CME Accreditation Statement: This activity ("APC 2017 Annual Meeting") has been planned and implemented in accordance with the Essential Areas and policies of the Accreditation Council for Continuing Medical Education (ACCME) through the joint providership of the American Society for Clinical Pathology (ASCP) and the Association of Pathology Chairs (APC). ASCP is accredited by the ACCME to provide continuing medical education for physicians.

The ASCP designates this "live" educational activity ("APC 2017 Annual Meeting") for a maximum of **37.25** AMA *PRA Category 1 Credit(s)*TM. Physicians should claim only credit commensurate with the extent of their participation in the activity.

CME applications are available online (<u>www.apcprods.org/meetings-2017-cme-eval</u>) beginning **July 24**, **2017**. Should you have questions, please contact the APC Office (302-660-4940; email <u>info@apcprods.org</u>).

Meeting Objective/Target Audience: The APC Annual Meeting is a three-day meeting that provides educational activities for three major target audiences: (1) Chairs of Pathology and Laboratory Medicine Departments; (2) Program Directors and Associate Directors of Residency Training Programs; and (3) Course Directors of pathology courses in LCME-accredited medical schools in North America. The objective of the meeting is to facilitate knowledge acquisition regarding the ability of academic Pathology and Laboratory Medicine departments to carry out their missions in teaching, clinical service, and research. The meeting therefore focuses on undergraduate (medical school) and graduate (residency and fellowship) Pathology education, and the practice of Pathology and Laboratory medicine in academic medical centers and hospitals. Content focuses on issues such as the development of educational programs and curricula for the training of medical students, residents, fellows, and senior pathologists on providing cost-effective, high-quality clinical service to patients. The meeting also features content related to research and implementation of cutting edge practice tools, such as diagnostics, genomic medicine, and bioinformatics; and their implications on future healthcare delivery, as well as workforce development and realignment to support current and new skill sets required to practice Pathology and Laboratory Medicine now and into the future.

The target audience is professionals (MD, DO, PhD) and others who serve as the academic, medical, scientific, and administrative leaders of departments of pathology and laboratory medicine in the United States and Canada.

Disclosure of Financial Relationships and Resolution of Conflicts of Interest: In order to ensure balance, independence, objectivity and scientific rigor in all of its educational activities, and in accordance with ACCME Standards, the ASCP requires all individuals in a position to influence and/or control the content of ASCP CME activities to disclose to the ASCP and subsequently to learners whether they do or do not have any relevant financial relationships with proprietary entities producing health care goods or services that are discussed in CME activities. Faculty are asked to use generic names in any discussion of therapeutic options, to base patient care recommendations on scientific evidence and to base information regarding commercial products/services on scientific methods generally accepted by the medical community. All ASCP CME activities are evaluated by participants for the presence of any commercial bias and this input is used for subsequent CME planning decisions. The primary purpose of this activity is educational and the comments, opinions and/or recommendations expressed by the faculty or authors are their own and not those of ASCP.

None of the organizers of this educational activity (as listed in this section) disclosed a relevant financial relationship.

The following presenters have indicated relationships that have been reviewed, and their commercial conflicts of interest have been resolved. In all cases, it was determined that the financial relationship did not relate to the educational assignment. If a presenter is not listed, then he/she had no commercial interest to disclose.

Invited Speaker Disclosures:

John Baci, MBA, C-PM, Boston Children	n's Hospital / Harvard Medical School	
Commercial Interest:	Role:	Compensation:
Mopec Corporation	Patented Product	Royalty
Jioati Huang, MD, PhD, Duke Universit	y	
Commercial Interest:	Role:	Compensation:
OptraScan	Advisor	Honorarium
John Tomaszewski, MD, University at E	Buffalo, State University of New York	
Commercial Interest:	Role:	Compensation:
Inspirata	Member, Scientific Advisory Board	Fees and stock options

The following presenter has indicated a relationship that has been reviewed, and their commercial conflict of interest has been resolved and managed by the speaker indicating that he will present scientific data with appropriate controls, objectivity, and transparency. The speaker will not be making patient care recommendations.

James Kirby, MD, Beth Israel Deaconess Medical Center and Harvard Medical School

Commercial Interest:	Role:	Compensation:
TECAN	Research and Speaker	Supplies and use of
		instrumentation

PLEASE NOTE:

Please refer to the CME Application Workbook on the following pages for a consolidated list of sessions that are eligible for *AMA PRA Category 1 Credit(s)*TM. APC, PRODS and UMEDS sessions are eligible for *AMA PRA Category 1 Credit(s)*TM except where noted in the meeting program. PDAS and GMEAS sessions are <u>not</u> eligible for *AMA PRA Category 1 Credit(s)*TM. Visiting exhibits is <u>not</u> an approved continuing medical education activity. Most meals are <u>not</u> approved for continuing medical education credit; however, some special breakfasts and lunches that have educational content are eligible for Continuing Medical Education credit as noted in your APC Meeting Evaluation and CME Application Workbook. The meeting program states those events that are <u>not</u> a Continuing Medical Education activity.



Promoting Excellence in Academic Pathology

The Association of Pathology Chairs serves as the voice of academic pathology. The mission of the APC is to provide leadership and to advocate for the dynamic discipline of pathology. The APC provides education, training, information resources and networking opportunities for chairs, residency program directors, undergraduate medical educators, department administrators, and graduate program coordinators. For more information, visit <u>www.apcprods.org</u>.

CME Organizing Committee for the 2017 Annual Meeting

PRESIDENT-ELECT Barbara Ducatman, MD West Virginia University

PRESIDENT Tristram Parslow, MD, PhD Emory University

PAST PRESIDENT Donald Karcher, MD The George Washington University

SECRETARY-TREASURER David Roth, MD, PhD University of Pennsylvania

COUNCILOR-AT-LARGE Peter Kragel, MD *East Carolina University*

CHAIR, Undergraduate Medical Education Committee Michael Prystowsky, MD, PhD Albert Einstein College of Medicine

CHAIR, Graduate Medical Education Committee Karen Kaul, MD, PhD NorthShore University HealthSystem

CHAIR, Research Committee Daniel Remick, MD Boston University

CHAIR, Practice & Management Committee Robert Mrak, MD, PhD *University of Toledo*

CHAIR, Advocacy Committee John Tomaszewski, MD University at Buffalo, SUNY

CHAIR, Leadership Development & Diversity Committee Lydia Howell, MD *University of California, Davis* CHAIR, PRODS Section (Residency Program Directors) Charles Timmons, MD, PhD University of Texas Southwestern Medical School

CHAIR, UMEDS Section (Undergraduate Medical Educators) Moshe Sadofsky, MD, PhD Albert Einstein College of Medicine

CHAIR, PDAS Section (Pathology Department Administrators) Martin Lawlor University of Michigan Medical School

The CME Organizing Committee acknowledges the contributions of the Pathology and Population Health Steering Committee:

James Crawford, MD, PhD Northwell Health

Alan Ducatman, MD West Virginia University

Stephen Galli, MD Stanford University

Fred Gorstein, MD Thomas Jefferson University

Peter Jensen, MD University of Utah

Michael Laposata, MD, PhD University of Texas Medical Branch

Debra Leonard, MD, PhD University of Vermont

Deborah Powell, MD University of Minnesota

Fred Sanfilippo, MD, PhD Emory University

Brian Smith, MD Yale University

CME Administrator for the APC 2017 Annual Meeting

Priscilla Markwood, CAE - *Executive Director, Association of Pathology Chairs* Melvin Limson, PhD - *Director of Programs & Development, Association of Pathology Chairs*



COLLEGE of AMERICAN PATHOLOGISTS



We're proud to share your journey

As a Platinum Partner at the Association of Pathology Chairs (APC) 2017 Annual Meeting, the CAP is honored to celebrate the APC's Jubilee Meeting with you and your members.

Every day, the CAP is proud to partner with you in the creation of innovative and engaging academic medical education opportunities. Congratulations on 50 years of preparing pathologists for what's next.

Learn about the value of CAP membership. Visit us at Booth #1

© 2017 College of American Pathologists. All rights reserved. 25679.0617





JULY 24-28, 2017

Omni Shoreham \star Washington, DC

UMEDS PROGRAM * MONDAY, JULY 24, 2017

LOCATION	TIME	SESSION	SPEAKERS
Diplomat	8:00 AM to	Pathology Leadership Academy (PLA)	
Room	5:05 PM	Paid Registrants to Pre-Conference Academy Only	
	8:00 AM to	Breakfast and PLA Registration	
	8:30 AM		
	8:30 AM to	Welcome	Dani Zander, MD
	8:35 AM		University of Cincinnati
	8:35 AM to	Leadership Styles	R. Kevin Grigsby, DSW
	9:30 AM		American Association of Medical Colleges
	9:30 AM to	Finding and Using Your Strengths as a Leader	David Roth, MD, PhD
	10:30 AM		University of Pennsylvania
	10:30 AM to 10:40 AM	Break	
	10:45 AM to	Pathways to Leadership	Lydia Howell, MD
	11:05 AM		University of California, Davis
	11:05 AM to		Shahla Masood, MD
	11:25 AM		University of Florida Jacksonville
	11:25 AM to		Fred Sanfilippo, MD, PhD
	11:45 AM		Emory University
	11:45 AM to	Lunch Discussions with Senior Fellows	David Bailey, MD
	1:15 PM		University of California, San Diego
			Fred Lucas, MD
			University of Cincinnati
			Deborah Powell, MD
			University of Minnesota
			Fred Sanfilippo, MD, PhD
			Emory University
	1:15 PM to	Interactive Session: Negotiating for What	Catherine Morrison, JD
	5:00 PM	You Need	Negotiation and Conflict Management
			Consultant, Executive Coach, Create
			Agreement
	5:00 PM to	Close	Lydia Howell, MD
	5:05 PM		University of California, Davis
Ruth's Chris	6:00 PM to	Dinner for PLA Participants, Faculty and APC C	ouncil
Steak House	9:00 PM		

\star \star \star \star \star \star UMEDS PROGRAM AT THE APC 2017 ANNUAL MEETING \star \star \star \star \star

West Registration	3:00 PM to 7:00 PM	Meeting Registration Desk Open: Pick up Meet Section-specific Guide, CME Booklet, Exhibitor Inform Commemorative Program Book and Gala Pass. Mee	mation, and, if purchased for the Jubilee option,
Executive Room	5:30 PM to 7:00 PM	Corporate Workshop <i>with Reception</i> Empowering Laboratories to Harness the Potential Offered by Digitalization: The Transition to 100% Digital Primary Diagnosis	Gold Partner: Philips Digital Pathology Solutions [This is not a CME activity]

Sessions that are shaded gray are not CME activities. Sessions not shaded are CME activities.



JULY 24-28, 2017

Omni Shoreham ★ Washington, DC

UMEDS PROGRAM ***** TUESDAY, JULY **25**, **2017**

LOCATION	TIME	SESSION	SPEAKERS	
West Registration	6:30 AM to 6:00 PM	Meeting Registration Desk Open: Pick up Meetin Section-specific Guide, CME Booklet, Exhibitor Inform Commemorative Program Book and Gala Pass. Meet	nation, and, if purchased for the Jubilee option,	
Diplomat Room	7:00 AM to 8:30 AM	Corporate Workshop with Breakfast Digital Pathology and Artificial Intelligence	Platinum Partner: Corista [This is not a CME activity]	
Cabinet Room	7:00 AM to 8:30 AM	Society of '67 Scholars Breakfast	Scholars and Society of '67 Board Members	
Ambassador Ballroom	8:30 AM to 6:00 PM	Exhibits Open: Visit APC's supporters throughout t beverages during the Opening Reception at 5:00pm.		
Birdcage Walk and	8:30 AM to 6:00 PM	Posters available for viewing: See Meeting Guide	e for Poster Information.	
Regency Ballroom	5:15 PM to 6:00 PM	Posters presented by authors: See Meeting Guia	le for Poster Information.	
Ambassador Ballroom	11:30 AM to 1:30 PM	Celebrate Exhibitors Lunch		
Diplomat Room	1:00 PM to 5:00 PM	Course Directors Workshop		
	1:00 PM to 1:50 PM	The ABC's of Being a Medical School Pathology Course Director	Melina Flanagan, MD West Virginia University	
	1:50 PM to 2:50 PM	What is Behind Assessments? Theory, Types of Assessment, Pros and Cons	Barbara Knollmann-Ritschel, MD Uniformed Services University of the Health Sciences	
	2:50 PM to 3:15 PM	A Practical Primer on Assessments	Vijay Vanguri, MD University of Massachusetts	
Ambassador Ballroom	3:15 PM to 3:30 PM	Break, Exhibits, Posters		
Diplomat Room	3:30 PM to 5:00 PM	Using Improv to Improve Teaching and CommunicationKristen Atkins, MD University of Virginia		
Ambassador Ballroom	5:00 PM to 6:00 PM	Opening Reception in Exhibits Ballroom		
Birdcage Walk and	5:00 PM to 6:00 PM	Posters available for viewing: See Meeting Guide	e for Poster Information.	
Regency Ballroom	5:15 PM to 6:00 PM	Posters presented by authors: See Meeting Guia	le for Poster Information.	
Executive Room	6:00 PM to 8:30 PM	Academic Pathology Editorial Board and Pathology Competencies for Medical Education (PCME) Editors Joint Meeting/Dinner	Private: For Editorial Board, PCME Editors, and Invited Guests	



JULY 24-28, 2017

Omni Shoreham ★ Washington, DC

UMEDS PROGRAM * WEDNESDAY, JULY 26, 2017

LOCATION	TIME	SESSION	SPEAKERS
Forum Room	6:45 AM to 8:00 AM	,	Private: For Committee Members and Invited Guests
West Registration	7:00 AM to 6:00 PM	Meeting Registration Desk Open: Pick up Meetin Section-specific Guide, CME Booklet, Exhibitor Inform Commemorative Program Book and Gala Pass. Meet	ation, and, if purchased for the Jubilee option,
Ambassador Ballroom	7:00 AM to 6:00 PM	Exhibits Open and Breakfast: Visit throughout the beverages during the Networking Reception at 5:00p	
Birdcage Walk		Posters available for viewing: See Meeting Guide	for Poster Information.
Senate Room	7:00 AM to 8:15 AM	New UMEDS Members Breakfast with UMEDS	Council
	9:00 AM to 10:30 AM	SPICE (Spouse and Guest) Hospitality Breakfast for Registered Guests	Badges required (see Meeting Registration Desk to pick up or purchase)
Executive Room	8:30 AM to 12:30 PM	Integrated Curriculum	
	8:30 AM to 8:35 AM	Welcome	Moshe Sadofsky, MD, PhD Chair, UMEDS Albert Einstein College of Medicine
	8:35 AM to 9:00 AM	Core Concepts in Pathology: Integration over a 4-Year Curriculum	Jennifer Baccon, MD, PhD Northeast Ohio Medical University
	9:00 AM to 9:25 AM	Pathology in an Integrated Curriculum: Challenges and Opportunities	James Atkinson, MD, PhD Vanderbilt University
	9:25 AM to 9:50 AM	A Peer Tutoring Program in a Medical School Pathology/Pathophysiology Program	Julia de la Garza, MD University of North Dakota
	9:50 AM 10:15 AM	Faculty Play a Critical Role in Stimulating Higher Order Thinking in a Student-Centered Curriculum	David Elkowitz, DO Northwell Health
Ambassador Ballroom	10:15 AM to 10:30 AM	Break, Exhibits, Posters	
Executive Room	10:30 AM to 10:55 AM	Teaching Pathology at Duke-NUS Medical School: The TeamLEAD Experience in Singapore	Siang-Hui Lai, FRCP, MBBS Singapore Health Services (SingHealth)
	10:55 AM to 11:20 AM	Integrated Medical School Teaching: Clinical Pathophysiology and Therapeutics	Aliya Husain, MD University of Chicago
	11:20 AM to 11:45 AM	Melding of Basic Biomedical Science and Clinical Medicine in the Fourth Year of Medical School	Kristin Olson, MD University of California, Davis
	11:45 AM to 12:10 PM	Dealing with Millenials: How to Engage Today's Medical Students	Peter Anderson, PhD, DVM University of Alabama at Birmingham
	12:10 PM to 12:30 PM	Discussion Time	



JULY 24-28, 2017

Omni Shoreham ★ Washington, DC

UMEDS PROGRAM * WEDNESDAY, JULY 26, 2017

LOCATION	TIME	SESSION	SPEAKERS
Regency	12:30 PM	Awards Lunch	Tristram Parslow, MD, PhD
Ballroom	to 1:45 PM	Joint Chairs/PRODS/PDAS/UMEDS/GMEAS	APC President
		 Society of '67 Scholars: Names are listed in Prog Diversity & Inclusion Leadership Program (DILP Gissou Azabdaftari, MD and Diana Cordona, MD Friends of Pathology Award: John Carreyrou) Fellows:
		 PDAS Distinguished Service Award: John Baci Michele D. Raible Distinguished Teaching Awar Undergraduate Medical Education: Margret Ma Distinguished Teaching Award in Graduate Medical Education Distinguished Service Award: David Wilkinson, 	agid, MD dical Education: Rebecca Johnson, MD
Palladian	1:45 PM to	Thematic Education Session	Deborah Powell, MD (Moderator)
Room	5:00 PM	Joint Chairs/PRODS/UMEDS	University of Minnesota
	1:45 PM to 2:15 PM 2:15 PM to	Creating the Medical Schools of the Future: Innovations from the AMA Consortium Peeling the Onion: The Many Layers of	Susan Skochelak, MD, MPH American Medical Association Veronica Catanese, MD, MBA
	2:45 PM 2:45 PM to	Pathology Education Beneath the Standards of the LCME Keynote Q & A	Association of American Medical Colleges Liaison Committee on Medical Education
	3:00 PM		
Ambassador Ballroom	3:00 PM to 3:30 PM	Break, Exhibits, Posters	
Palladian Room	3:30 PM to 3:50 PM	Pathology Competencies for Medical Education: A National Standard for Teaching Pathology to Medical Students	Barbara Knollmann-Ritschel, MD Uniformed Services University of the Health Sciences
	3:50 PM to 4:05 PM	The Role of Quality Management in Quantitative Literacy Training	Samuel Reichberg, MD, PhD Northwell Health
	4:05 PM to 4:20 PM	Pathology Residents on Rounds: What Are You Doing Here?	Stacy Beal, MD University of Florida
	4:20 PM to 4:35 PM	Demystifying Transfusion Medicine for Internal Medicine Residents	Carla Caruso, MD Pennsylvania State University
	4:35 PM to 5:00 PM	Panel Q & A	
Ambassador Ballroom	5:00 PM to 6:00 PM	Networking Reception in Exhibits Ballroom	
Birdcage Walk and Regency	5:00 PM to 6:00 PM	Posters available for viewing: See Meeting Guide for Poster Information.	
Ballroom	5:15 PM to 6:00 PM	Posters presented by authors: See Meeting Gui	de for Poster Information.
Forum Room	5:30 PM to 8:00 PM	APC Senior Fellows Meeting and Dinner	Private: For Committee Members and Invited Guests
Robert's Private Dining Room	6:00 PM to 8:30 PM	Pathology Roundtable Meeting and Dinner	Private: For Roundtable Members and Invited Guests
Senate Room	6:30 PM to 8:30 PM	UMEDS Council Meeting and Dinner	Private: For Council Members and Invited Guests



JULY 24-28, 2017

Omni Shoreham \star Washington, DC

UMEDS PROGRAM ***** THURSDAY, JULY **27**, **2017**

LOCATION	TIME	SESSION	SPEAKERS
Forum	6:30 AM to	APC Leadership Development & Diversity	Private: For Committee Members and
Room	7:45 AM	Committee Meeting and Breakfast	Invited Guests
Senate	6:30 AM to	APC Fellowship Directors ad hoc Committee	Private: For Committee Members and
Room	7:45 AM	Meeting and Breakfast	Invited Guests
West Registration	7:00 AM to 4:00 PM	Meeting Registration Desk Open: Pick up Meeting Section-specific Guide, CME Booklet, Exhibitor Informa Commemorative Program Book and Gala Pass. Meeti	ation, and, if purchased for the Jubilee option,
Ambassador Ballroom	7:00 AM to 12:30 PM	Exhibits Open and Breakfast: Visit throughout the the Prize Box!	morning and submit your Prize Drawing card in
Birdcage Walk and Regency Ballroom		Posters available for viewing: See Meeting Guide	for Poster Information.
Regency	8:00 AM to	Patricia Thomas Lecture in Leadership Develop	ment & Diversity
Ballroom	9:00 AM	Enhancing Scientific Workforce Diversity: Imperative for Institutional Excellence	Hannah Valantine, MD, MRCP National Institutes of Health
	9:00 AM to 10:30 AM	SPICE (Spouse and Guest) Hospitality Breakfast for Registered Guests	Badges required (see Meeting Registration Desk to pick up or purchase)
Palladian Ballroom	9:00 AM to 10:15 AM	Entrustable Professional Activities Joint PRODS/UMEDS Plenary Session	
	9:00 AM to	An Introduction to EPAs: What Are They and	Rebecca Wilcox, MD
	9:20 AM	What Are They Good for?	University of Vermont
	9:20 AM to 9:40 AM	EPAs as the Bridge from UME to GME	Margaret Uthman, MD
	9.40 AM		University of Texas Health Science Center at Houston
	9:40 AM to	EPAs for Pathology Residency Training	Cindy McCloskey, MD
	10:00 AM		University of Oklahoma
	10:00 AM to 10:15 AM	Q & A	
Ambassador Ballroom	10:15 AM to 10:30 AM	Break, Exhibits, Posters	
Executive Room	10:30 AM to 12:00 PM	UMEDS Plenary Session	
	10:30 AM to	Pathology Exposure in Women's Care Block	Miriam Post, MD
	10:55 AM		University of Colorado
	10:55 AM to	Integration of Laboratory Medicine	Carol Holman, MD, PhD
	11:20 AM	Principles into the OB/GYN Clerkship	University of Iowa
	11:20AM to 11:45 AM	The Pathology Mini-Elective: A Unique Educational Opportunity to	Marie DeFrances, MD, PhD University of Pittsburgh
		Introduce Early-Stage Medical Students	
		to the Discipline and Practice of Pathology	
	11:45 AM to 12:00 PM	Discussion	
Executive	12:00 PM to	UMEDS Business Meeting and Lunch	Moshe Sadofsky, MD, PhD
Room	1:15 PM	 Update on U-TRIG 	Chair, UMEDS
		 Update on Pathology Competencies 	



JULY 24-28, 2017

Omni Shoreham \star Washington, DC

UMEDS PROGRAM ***** THURSDAY, JULY **27**, **2017**

LOCATION	TIME	SESSION	SPEAKERS
Regency Ballroom	1:30 PM to 3:00 PM	Discussion Group 1: Life after the Pathology Chair II: Lessons Learned	David Bailey, MD University of California, San Diego Fred Gorstein, MD Thomas Jefferson University Fred Sanfilippo, MD, PhD Emory University David Wilkinson, MD, PhD Virginia Commonwealth University
Executive Room	1:30 PM to 3:00 PM	Discussion Group 2: Faculty Mentoring to Accelerate Professional Development and Promotion	John Baci Boston Children's Hospital Debra Leonard, MD, PhD University of Vermont Stanley Robboy, MD Duke University
Council Room Senate Room	1:30 PM to 3:00 PM 1:30 PM to 3:00 PM	Discussion Group 3: Part A Negotiations Discussion Group 4: Integration of AP and CP in Pathology	Andrea Saenim Northwestern University Erik Ranheim, MD, PhD University of Wisconsin, Madison
Palladian Room	1:30 PM to 3:00 PM	Residency Training Discussion Group 5: Faculty Feedback to Residents	Melissa George, DO Pennsylvania State University Tiffany Hebert, MD Montefiore Medical Center
Cabinet Room	1:30 PM to 3:00 PM	Discussion Group 6: Physician Wellness in Pathology: At Risk Residents	Wesley Naritoku, MD, PhD University of Southern California Charles Timmons, MD, PhD University of Texas Southwestern
Director's Room	1:30 PM to 3:00 PM	Discussion Group 7: A Code of Conduct for Pathology Program Directors for Resident Recruitment	Candice Black, DO Dartmouth-Hitchcock Medical Center Laurie Curtin, PhD National Resident Matching Program Diane Kowalski, MD Yale University Douglas Miller, MD, PhD University of Missouri
Forum Room	1:30 PM to 3:00 PM	Discussion Group 8: Encouraging Pathology as a Career Choice	Jennifer Baccon, MD, PhD Northeast Ohio Medical University Nadeem Zafar, MD University of Tennessee
Diplomat Room	3:00 PM to 4:30 PM	Pathology Informatics Essentials for Residents (PIER) Workshop: Planning and Implementation - A Tale of Three Programs	Scott Anderson, MD University of Vermont Michael Esposito, MD Northwell Health Mary Furlong, MD Georgetown University
Empire Room	5:30 PM to 10:00 PM	* * * * 50th Anniversary Gala Recept Attendees who purchased Gala	



JULY 24-28, 2017

Omni Shoreham \star Washington, DC

UMEDS PROGRAM ★ FRIDAY, JULY 28, 2017

LOCATION	TIME	SESSION SPEAKERS
Ambassador	7:00 AM	Breakfast
Ballroom		
West	7:30 AM to	Meeting Registration Desk and APC Gift Shop Open
Registration	11:30 AM	Limited editions of APC 50th Anniversary merchandise available!
Congressional	8:00 AM to	UMEDS Workshops: See topics, speakers, rooms, and schedule below.
Rooms	11:30 PM	

Workshop Titles and Speakers

	workshop mics	
1	Communicating the Role of Pathologists	Philip Boyer, MD, PhD
	to Medical Students (and Maybe	East Carolina University
	Recruiting a Few Too)	
2	Transforming PowerPoint Presentations	Joyce Ou, MD, PhD
	into Interactive Learning Sessions with	Brown University
	Poll Everywhere	
3	Creating (and Grading!) Non-MCQ	Vijay Vanguri, MD
	Examinations	University of Massachusetts
4	Sketchy Path	Julia de la Garza, MD
		University of North Dakota
5	USMLE Style Examination Item Writing	Peter Anderson, PhD, DVM
	for Pathology Educators	University of Alabama at Birmingham
		Kristin Olson, MD
		University of California, Davis
6	Easy Ways of Bringing Active Learning to	Rebecca Wilcox, MD
	Large Group Settings	University of Vermont

Workshop Times	Congressional A	Congressional B
8:00 AM to 8:30 AM	1	2
8:35 AM to 9:05 AM	3	4
9:10 AM to 9:40 AM	5	6
9:45 AM to 10:15 AM	1	4
10:20 AM to 10:50 AM	5	2
10:55 AM to 11:25 AM	3	6

Ambassador	11:30 AM to	Farewell Lunch
Ballroom	12:30 PM	Joint PRODS/UMEDS/PDAS/GMEAS Farewell Lunch

\star \star \star \star \star **UMEDS** Program at the APC 2017 Annual Meeting Adjourns \star \star \star \star

Cabinet	12:30 PM to	APC Council and Section Chairs Meeting	For Council Members and Section
Room	4:30 PM		Chairs (incoming and outgoing)
Executive	1:00 PM to	Training Residents in Genomics (TRIG) and	TRIG and UTRIG Working Group
Room	4:00 PM	Undergraduate-TRIG (UTRIG) Meeting	Members
Lobby	5:30 PM	APC Council, Section Chairs, and Invited Guests	: Meet in lobby for dinner transportation
L'Auberge	6:00 PM to	Dinner for APC Council, Section Chairs, and Inv	ited Guests
Chez François	9:30 PM		



Inspirata is helping Department Chairs usher in a new era in pathology.

Inspirata's solution automates the anatomic pathology workflow, providing whole slide imaging, diagnostic cockpits, consultation portal, tumor board support and the construction of a big data repository. With options from start-up packages to our comprehensive Solution-as-a-Service, Inspirata aligns with your budget and adoption goals.

Visit us at APC in Booth #2 to learn more. Be sure to attend our Corporate Workshop on July 27th from 3:00 – 4:30 p.m. in the Congressional Room to discover how Inspirata can help you go digital today.

> FROST が SULLIVAN

RECIPIENT OF THE 2016 NORTH AMERICAN TECHNOLOGY INNOVATION AWARD

Learn more at www.inspirata.com



JULY 24-28, 2017

OMNI SHOREHAM ★ WASHINGTON, DC

★ POSTER LISTING ★

Posters will be on display throughout the meeting from Tuesday, July 25th at 8:30 am until Thursday, July 27th at 12:30pm. Posters will be presented by author(s) from 5:15pm to 6:00pm on both Tuesday, July 25th and Wednesday, July 26th at the locations indicated. **Reminder:** Poster presenters will be responsible for taking their posters down by 3:00pm on Thursday, July 27th and for return shipment.

Bird Cage Walk Posters	Bird	Cage	Walk	Posters
------------------------	------	------	------	---------

E001	Residents and fellows comprise the inspection team for a CAP self-inspection: An effective way to teach lab management, promote inter-professional collaboration, and prepare residents for practice Stacy G. Beal, MD; Jesse L Kresak, MD; Tony Yachnis, MD University of Florida, College of Medicine
E003	Enhancing Clinical Translation in an Experimental Pathology PhD Training Program Janet V. Cross, PhD; Christopher Mosaluk University of Virginia, School of Medicine
E005	Strategic Approach to Restructuring Surgical Pathology Resident Education in a Subspecialty Practice Model Aparna Mahajan, MD; Suzanne Selvaggi, MD; Robert Corliss, MD; Sara Gross; Erik Ranheim, MD, PhD University of Wisconsin, Madison
E007	Objective Structured Pathology Examination (OSPE): Novel curricular tool for the evaluation of residents in anatomic pathology Alexander Chan; Dana Warfield; Sondra Zabar; Amy Rapkiewicz NYU Langone Medical Center
E008	Improving Patient Care through Resident Readiness: Pre-AP Call Simulation Workshop Xinhai Zhang; Summer Blount; Li Lei; Yan Hu; Carol Hollstein; Justin Kerstetter; Mia Perez Loma Linda University
E009	Integration of technological tools in resident and fellow education: the University of California at Davis Health System experience Hooman H. Rashidi, MD; Kristin A. Olson, MD University of California Davis, School of Medicine
E010	Weekly Clinicopathologic Conferences as a Means of Teaching Gastroenterology Fellows about the Pathologist as Consultant Kristin A. Olson, MD; Dorina Gui, MD, PhD; Karen Matsukuma, MD, PhD; Tao Wang, MD, PhD; Hooman Rashidi, MD

University of California at Davis Health System



JULY 24-28, 2017

OMNI SHOREHAM ★ WASHINGTON, DC

★ POSTER LISTING ★

Posters will be on display throughout the meeting from Tuesday, July 25th at 8:30 am until Thursday, July 27th at 12:30pm. Posters will be presented by author(s) from 5:15pm to 6:00pm on both Tuesday, July 25th and Wednesday, July 26th at the locations indicated. **Reminder:** Poster presenters will be responsible for taking their posters down by 3:00pm on Thursday, July 27th and for return shipment.

Regency Ballroom Posters

E002	Pathology residents on rounds: What are you doing here? Stacy G. Beal, MD; Jesse L. Kresak, MD; Tony Yachnis, MD; Vatsal Patel, MD; Jong Taek Kim, MD University of Florida College of Medicine
E004	The Role of Quality Management in Quantitative Literacy Training Samuel B. Reichberg, MD, PhD Department of Pathology and Laboratory Medicine, Northwell Hofstra School of Medicine
E006	Demystifying Transfusion Medicine for Internal Medicine residents Carla R. Caruso, MD; Joseph Merlo, MD, PhD; Elizabeth Frauenhoffer, MD; Melissa George, DO <i>Penn State Health</i>
E011	Transfusion medicine education for medical students Andrew Johnson; Claudia Cohn; Nicole Zantek; Mary Ramey <i>University of Minnesota</i>
P001	Quality improvement intervention for reduction of redundant testing Alan Ducatman, MD, MS; Barbara Ducatman, MD; Danyel Tacker, Ph.D; Peter Perotta, MD West Virginia University
P002	Laboratory Utilization Management at Vanderbilt University Medical Center Julie Field, PhD; Megan Youngblood, MBA; Dikshya Bastakoty, PhD; Cristina Pacheco, MD; Laura Fairbrother, MS, LCGC; Adam Seegmiller, MD, PhD; Mary Zutter, MD, PhD; Alexandra Kovach, MD; Gordon Bernard, MD Vanderbilt University
P003	Title: Improving American Healthcare through Laboratory Leadership: A Project SantaFe Report James M Crawford, MD, PhD; Khosrow Shotorbani, MBA, MT (ASCP); Guarav Sharma, MD; Michael Crossey, MD, PhD; Tarush Kothari, MD, MPH; Nancy Fisher, MBA Hofstra Northwell School of Medicine; TriCore Laboratories; Henry Ford Health Laboratories;
P004	Improving Test Utilization: The Yale-New Haven Health System Experience Roa Harb; Marie Landry; Scott Sussman; Jeff Cotton Yale University School of Medicine, New Haven
P005	Shared Decision Making Between Payers, Pathologists, and Providers in Areas of Complex Genetic Testing Sheila M Dobin, PhD; David R Krauss, MD; Angela Soto, MS; Arundhati Rao, MD, PhD Scott & White Medical Center- Temple
P006	From internal operations to HEDIS to payors, a laboratory data lake that maximizes value from pathology results Liya Lomsadze, Tylis Y Chang MD Department of Pathology, Northwell Health



JULY 24-28, 2017

OMNI SHOREHAM ★ WASHINGTON, DC

★ POSTER LISTING ★

Posters will be on display throughout the meeting from Tuesday, July 25th at 8:30 am until Thursday, July 27th at 12:30pm. Posters will be presented by author(s) from 5:15pm to 6:00pm on both Tuesday, July 25th and Wednesday, July 26th at the locations indicated. **Reminder:** Poster presenters will be responsible for taking their posters down by 3:00pm on Thursday, July 27th and for return shipment.

Regency Ballroom Posters

P007	From "curb consults" to an integrated diagnostic consulting service: A new role for clinical pathologists. Semyon A Risin, MD, PhD; Lei Chen, MD; Amer Wahed, MD; Andy ND Nguyen, MD; Graham V Segal, MD; Robert L Hunter, MD, PhD <i>University of Texas –Houston McGovern Medical School</i>
P008	Harnessing laboratory data to identify undocumented sepsis cases eligible for risk stratification Liya Lomsadze, Stefan Juretschko PhD, Tylis Y Chang MD, Greg Berry PhD Department of Pathology and Laboratory Medicine, Hofstra Northwell School of Medicine, Northwell Health Laboratories
P009	Heparin-induced Thrombocytopenia, It's Time for Intervention: Uncovering Inappropriate Testing and Management Practices Ryan S Okal, MD; Megan Bodge, PharmD, BCOP; Jeffrey A Vos, MD West Virginia University
P010	Improving Time-in-Therapeutic Range for Warfarin Anticoagulation: Role of Pathology in an Enterprise-Wide Standardization Effort Tarush Kothari, MD, MPH, Alexander Spyropoulos, MD; Maria Vega, NP; David Rosenberg, MD; Carol Patrick RN, MBA; Elissa Dipasquale, PharmD; Daniel Kim, MBA. Hofstra Northwell School of Medicine, Northwell Health Laboratories, Lake Success, NY
P011	Creation of a Pathology Informatics Group in an Academic Department of Pathology: Prioritization of Work Effort Rachel Robbins, MD; Tylis Chang, MD; Tarush Kothari, MD, MPH; Liya Lomsadze; Yehuda Jacobs; Kalpana Reddy, MD; Claudine Alexis; Dwayne Breining, MD; James M Crawford, MD, PhD. <i>Hofstra Northwell School of Medicine</i>
P012	The Financial Costs of Emergency Room Admissions by Pathophysiological Categories in a Large Urban/Suburban Integrated Healthcare System Liya Lomsadze, Tylis Y Chang, Gregory Berry, Reeti Khare Department of Pathology and Laboratory Medicine, Hofstra Northwell School of Medicine, Northwell Health Laboratories
R001	Ubiquitous and Continuous Diagnostics and Wellness Monitoring Robin A. Felder PhD University of Virginia, School of Medicine, Department of Pathology
R002	Evolution and Revolution in Anatomic Pathology: Report of a Banbury Conference John Tomaszewski, James M Crawford
R003	How Inkjet Printing Technology Can Defeat Multidrug-Resistant Superbugs James E Kirby, MD; Kenneth P Smith, PhD; Thea Brennan-Krohn, MD Beth Israel Deaconess Medical Center



JULY 24-28, 2017

OMNI SHOREHAM ★ WASHINGTON, DC

★ POSTER LISTING ★

Posters will be on display throughout the meeting from Tuesday, July 25th at 8:30 am until Thursday, July 27th at 12:30pm. Posters will be presented by author(s) from 5:15pm to 6:00pm on both Tuesday, July 25th and Wednesday, July 26th at the locations indicated. **Reminder:** Poster presenters will be responsible for taking their posters down by 3:00pm on Thursday, July 27th and for return shipment.

Regency Ballroom Posters

- **R006** Pathology plays a Key Role in Supporting Hepatitis C Virus Screening at a Safety Net Hospital Chris Andry, MPhil, PhD; Nancy S Miller, MD; Elissa Perkins, MD; Jon Hall, MPH; Joshua Hartman, MPH; David Twitchell, PharmD; Beverley Orr; Graziella Haddad; Brittney Mailhot; Anne Wallbillich; Daniel Remick, MD; Erin Fenton; Neil O'Neill, Thomas Maher, A Boston University Medical Center
- R007 Use of Metabolomics and Gut Microbial Profiling in Precision Diagnostics of Type 2 Diabetes in Caribbean
 Populations
 Harb R; Herzog R; Kriegel M; Oladele C; Nunez-Smith M; Eid T; Martin Kriegel, MD, PhD
 Yale University School of Medicine
- R008Electronic Medical Record and Clinical Laboratory Data Integration for Real-Time Quality ManagementBrian Smith MD, Wade L. Schulz MD PhD, Richard Torres MD MS, Thomas JS Durant MDYale University School of Medicine, Department of Laboratory Medicine
- **R009 Process Improvements in Biobanking in Partnership with the National Cancer Institute** Cheryl Spencer, MA; Robert Pistey, MD; Joel Henderson, MD; Ping Guan; Helen M Moore, PhD; Daniel Remick, MD; Chris Andry, MPhil; Elizabeth Duffy, MA *Boston University*
- R010
 The Up- and Down-Stream Impact of Weekend Hospital Discharges

 Samuel B. Reichberg , Liya Lomsadze, and Tylis Y. Chang
 Department of Pathology and Laboratory Medicine, Northwell Hofstra School of Medicine



Congratulations to the inaugural Society of '67 Scholars!



MEDICAL STUDENTS

Jihad Aljabban Ohio State University



Caroline Early East Carolina University



RESIDENTS

Christopher Trennepohl University of North Carolina, Chapel Hill



Pennsylvania State



Brittney Imblum Pennsylvania State University



Rizwan Rasheed, MD University of Illinois, Chicago



Madhuchhanda Roy, MBBS, PhD University of Wisconsin, Madison

Kristen Ruby, DO

Medical Center

Dartmouth-Hitchcock



Charles Childers, MD Madigan Army Medical Center



Xiangrong He, MD, PhD State University of New York at Buffalo



Nicole Jackson, MD, МРН Louisiana State University, New Orleans

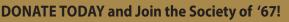


Alison Krywanczyk, MD University of Vermont



Alissa Minkovsky, MD, PhD Brigham and Women's Hospital





To make a contribution or to learn more details about the Society of '67, visit: www.apcprods.org/societyof67

Corporate donations are welcomed, but are not eligible to vote or serve on the Society Board.

The Association of Pathology Chairs (APC) has established the Society of '67 to support programs aligned with the Association's mission and vision. The Society's name honors the founding of the APC, which occurred in 1967 in Washington, DC.

The APC is the voice of academic pathology. Academic pathology leads the way in assuring accurate and timely clinical diagnoses, *identifying new diagnostic and prognostic tumor markers and* molecular tests, making critical discoveries that expand our understanding of and ability to treat disease processes, and enhancing the way in which we educate medical students, residents and the public.

The APC envisions excellence in all missions of academic pathology, supporting continuous improvements in healthcare, medical education and research and advocating for high quality, safe, equitable, affordable and accessible medical care.

A gift to the Society helps us achieve this vision. The Society provides a vehicle for individuals, families and corporate partners to support academic pathology and improve the health of our nation through patient care, research, education and advocacy. Through generous donations, the Society of '67 is proud to offer:

The Society of '67 Scholars Travel Award provides an opportunity for medical students and residents to familiarize themselves with career opportunities in pathology and the critical role of pathology in healthcare delivery, research, and education through access to national leaders in academic pathology attending the 50th Anniversary of the APC Annual Meeting in Washington, DC in 2017.

Congratulate, welcome, and mentor the Scholars into academic Pathology!

Future Programs in development by the newly elected Board include Research and Publication Grants for residents and fellows. For updates and more information, visit: www.apcprods.org/societyof67

THE APC GRATEFULLY ACKNOWLEDGES **CONTRIBUTORS TO THE SOCIETY OF '67:**

Benefactors:	*Fred P. Sanfilippo, MD, PhD
Supporters:	Dr. & Mrs. James M. Crawford Barbara S. Ducatman, MD
	*Tristram Parslow, MD, PhD *Harry E. Pukay-Martin, MBA
Friends:	David N. Bailey *Peter Kragel, MD Robert Foldberg, MD
	Robert D. Hoffman, MD, PhD Rebecca L. Johnson, MD
	*Martin Lawlor Kathleen Montone, MD Daniel and Robin
	Remick *David Roth, MD, PhD Ronald S. Weinstein, MD
Donors:	Roger W. Geiss, MD Fred Gorstein, MD Beth Hansell
	Michael B. Prystowsky, MD, PhD Jacob Steinberg, MD
	Kelley W. Suskie Nadam Zafar, MD (2) Anonymous
	*Interim Society Board Member (2016-2017)



Laura Toth, DO Dartmouth-Hitchcock Medical Center



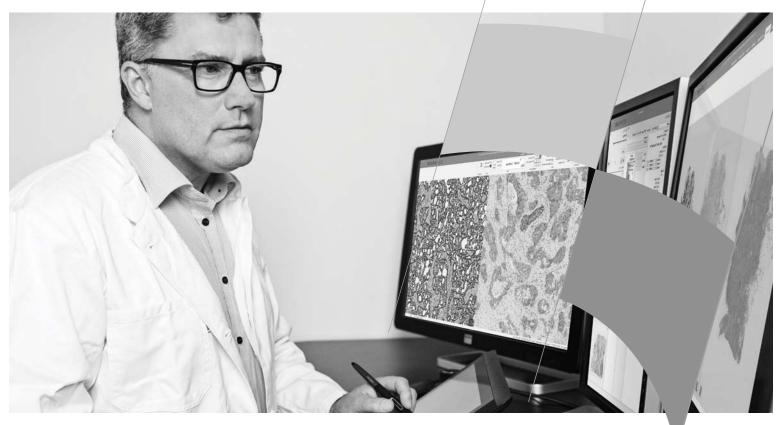


Yang Zhang, MD

University of Maryland



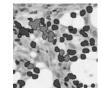




A flexible powerful suite of software to quantify relevant tissue properties in a fast, objective and reproducible way.



BIOTOPIXTM BASIC RESEARCH Research as a business is risky - get accurate quantiative data to make the right decision. Minimize risk, improve results, save time.



ONCOTOPIX® CANCER RESEARCH

Unlock the potential of digital pathology for cancer research - increase productivity, and deliver consistent, **high quality results.**

Visit our booth - Challenge the computer

Visit us at our booth, take the challenge, and receive a drink coupon!

Ki-67 Counting - human eye against machine

Evaluate inconclusive HER2 cases prior to APP analysis

PATHPrimer

Give Your Program an Advantage

PATHPrimer is the most valuable educational resource you can employ in your pathology department today.

PATHPrimer draws upon the knowledge and expertise of thought leaders in pathology to deliver the most comprehensive pathology curriculum available including both anatomic and clinical information.



Performance Tracking See how individual residents are performing, how

residents in a specific program year are performing as a group, and how residents are performing compared to peers around the world.



Time Savers Use printable reading lists, department implementation suggestions, and recommendations on how to integrate your resident tracking software.



Reporting and Documentation Review key performance indicators for individual residents, such as time spent reading topics, number of questions taken, and average quiz performance statistics to help gauge and document resident progress.

Visit Elsevier at booth #8 in the Ambassador Ballroom for access to a free trial of PATHPrimer.

ELSEVIER

www.pathprimer.com



Discover how pathology can enable **precision medicine**

Personalized medicine is more than just a test. It is about building a comprehensive picture of the patient. Philips' digital pathology solutions help pathologists to use multiple data sources, streamline workflow, share and collaborate. This can ultimately help you to get deeper insights into a patient's condition than ever before.

innovation + you

Attend our workshop

Philips IntelliSite Pathology Solution is the first digital pathology system that can be used for primary diagnostics in the US. Hear from experts about "The Transition to 100% Digital Primary Diagnosis". Monday July 24th - Time: 5.30 - 7.00 pm Location: Executive Room Omni Shoreham Hotel, Washington DC

Visit us at Philips booth #7

PHILIPS



ASSOCIATION OF PATHOLOGY CHAIRS 2017 ANNUAL MEETING JULY 25-28, 2017

Omni Shoreham ***** Washington, DC

THANK YOU TO OUR 2017 PARTNERS & EXHIBITORS!

DIAMOND PARTNER



PLATINUM PARTNERS



STRONGERTOGETHER

COLLEGE of AMERICAN PATHOLOGISTS



GOLD PARTNERS



PHILIPS



EXHIBITORS









